## **FAI World Cup and CONTEST Eurotour**



BARCS INTERGLIDE 2024
Hamilton Farm, Kent, United Kingdom





29.06.2024 - 30.06.2024

# **Result Report**



## Key data from the competition

Total number of participants (Np)	44
Number of pilots per group (Npg)	9
Number of preliminary rounds flown (Nrp)	9
Actual number of participants in the fly-off (Nf)	9
Number of fly-off-rounds flown (Nrf)	3
Recommended* number of participants in the fly-off (RNf)	13
Specific weather/airfield conditions (% of last* would be in FO)	94,99%
Specific weather/airfield conditions (% @ 30% of participants)	94,99%
Q (Size Np/47 x Rounds Nrp/10 x Groupsize Npg/RNf + Nrf/3 x Nf/RNf)	127,56%
Number of participating nations	5
Number of Senior	21
Number of Senior 65+	22
Number of Junior	1
Number of Male	44
Number of Female	0

<u>A request to everyone:</u> In order for reports with pictures to be published here, we rely on organizers and participants to send information to <a href="mailto:tm.f5j@contest-modellsport.de">tm.f5j@contest-modellsport.de</a>. Thank you for your help and understanding.

#### The senior winners are:



Place FRA Romain Gallet (Jun.)
 Place FRA Philippe Quentin

3. Place GBR Stephen Haley

#### The junior winners are:

(No picture available)

1. Place FRA Romain Gallet (Jun.)

2. Place

3. Place

## The female winners are:

(No picture available)

- 1. Place
- 2. Place
- 3. Place

#### The senior 65+ winners are:

(No picture available)

1. Place GBR Graham Wicks

2. Place GBR Robert Dickenson

3. Place GBR Kevin Beale

## Just a few more pictures































## A few links about further information about the competition

Note: These links were working at the time of writing. These links are "not" updated. So they may no longer be available in the future:

https://www.interglide.co.uk/								
https://www.interglide.co.uk/interglide-2024/								
https://www.facebook.com/groups/1498951783680240/posts/3660798310828899/								
https://www.facebook.com/groups/1498951783680240/posts/3662521000656630/								

## Pictures or Screenshots about raw data of the competition

You can find the original results at the following link:

#### http://www.gliderscore.com/OnLineScores.aspx

Many thanks to Gerry Carter at GliderScore.com for permission to publish the data from his homepage.

## **Preliminary rounds**

2024 Jun 29 - Interglide 2024v2 (Hamilton Farm)														
Flight Scores Results														
Round 9 ~	✓ Update Rounds List Refresh Results Download Report													
Results To Round 9														
# Name	Ctry	Score	Pcnt	RawScore	Rnd1	Rnd2	Rnd3	Rnd4	Rnd5	Rnd6	Rnd7	Rnd8	Rnd9	Penalty
1 Philippe, Quentin	FRA	7966.0	100.00	8559.6	1000.0	1000.0	994.1	1000.0	1000.0	1000.0	971.9	*593.6	1000.0	
2 Haley, Steve	GBR	7961.6	99.94	8910.9	1000.0	1000.0	1000.0	981.2	1000.0	*949.3	1000.0	989.4	991.0	
3 Zweers, Peter	NED	7943.3	99.72	8509.4	1000.0	1000.0	1000.0	993.2	*566.1	999.1	958.1	992.9	1000.0	
4 Gallet, Roman	FRA	7839.8	98.42	8346.2	983.9	1000.0	988.3	1000.0	977.8	1000.0	*506.4	889.8	1000.0	
5 Degouy, Pierre	FRA	7792.8	97.83	7792.8	961.4	989.3	951.0	*0.0	973.5	996.5	988.7	1000.0	932.4	
6 Jeffery, Alex	GBR	7771.7	97.56	8440.8	947.6	951.6	978.8	1000.0	949.6	988.6	955.5	1000.0	*669.1	
7 van Erp, Mike	GBR	7765.2	97.48	7976.3	965.8	*211.1	1000.0	986.4	988.9	995.6	1000.0	952.0	876.5	
8 Pizanti, Thierry	FRA	7738.5	97.14	7738.5	975.3	999.1	985.6	975.5	983.4	*0.0	976.9	1000.0	842.7	
9 Gallet, Guillaume	FRA	7722.4	96.94	7722.4	950.7	974.3	972.6	981.0	995.6	1000.0	1000.0	848.2	*0.0	
10 Wicks, Graham	GBR	7702.7	96.69	8166.4	956.9	956.4	981.8	890.0	983.7	993.0	*463.7	952.6	988.3	
11 Devall, Mark	GBR	7676.3	96.36	8328.8	949.0	943.5	*652.5	1000.0	965.2	1000.0	973.5	956.1	889.0	
12 Lloyd, Rick	GBR	7674.0	96.33	8441.4	970.1	983.9	957.3	*767.4	891.6	1000.0	896.8	974.3	1000.0	
13 Dickenson, Bob	GBR	7567.0	94.99	7567.0	959.0	991.1	942.0	696.8	1000.0	993.0	*0.0	985.1	1000.0	
14 Beale, Kevin	GBR	7436.4	93.35	7838.6	930.8	931.7	933.1	911.3	947.9	844.7	991.3	945.6	*402.2	
15 Peychev, Nikolay	BUL	7421.5	93.16	7970.4	916.6	939.4	1000.0	920.1	957.3	927.5	*548.9	813.3	947.3	
16 Maxfield, Alex	GBR	7410.0	93.02	7858.9	980.7	957.4	970.9	*448.9	961.1	992.3	619.9	1000.0	927.7	
17 de Bliek, Arno	NED	7388.2	92.75	7749.2	1000.0	913.3	972.0	974.7	879.3	770.1	*361.0	930.7	948.1	
18 Cankan, Erel	TUR	7349.0	92.25	7742.8	986.3	466.7	*393.8	1000.0	1000.0	947.6	990.9	1000.0	957.5	
19 Philippe, Paul	FRA	7283.5	91.43	7700.5	644.6	991.1	993.2	970.3	1000.0	*417.0	823.7	894.8	965.8	
20 Duff, Ian	GBR	7265.9	91.21	7265.9	913.4	1000.0	956.8	979.0	*0.0	891.7	965.4	696.7	862.9	
21 Gouillon, Alex	FRA	7198.8	90.37	7806.7	941.1	937.1	763.1	961.1	850.5	*607.9	885.0	936.6	924.3	
22 Paddon, Colin	GBR	6932.8	87.03	7295.8	933.2	996.5	*363.0	983.4	935.1	985.2	815.7	589.7	694.0	
23 Knowles, Steve	GBR	6847.9	85.96	7458.7	946.8	887.7	814.8	809.2	632.2	855.2	935.0	967.0	*610.8	
24 Haley, Simon	GBR	6484.1	81.40	6810.7	965.8	997.5	541.3	956.0	982.6	486.5	*326.6	950.0	604.4	
25 Matthews, Garry	GBR	6480.5	81.35	6939.8	926.1	*459.3	885.6	884.3	469.6	869.1	968.6	984.3	492.9	
26 Wicks, John	GBR	6471.1	81.23	6970.6	775.4	937.7	887.2	902.1	701.9	571.1	947.1	*499.5	748.6	
27 Raybone, Mike	GBR	6396.1	80.29	6396.1	914.6	909.6	904.9	0.0	927.4	816.5	961.9	961.2	*0.0	
28 Franconville, Philippe	FRA	6291.7	78.98	6291.7	1000.0	956.6	0.0	959.2	*0.0	535.3	1000.0	939.2	901.4	
29 Lipscombe, Alan	GBR	6266.3	78.66	6491.0	910.5	330.6	*224.7	896.5	626.4	908.2	988.7	688.6	916.8	
30 Lloyd, Josh	GBR	6221.0	78.09	6221.0	857.9	976.6	324.2	986.8	633.5	535.6	*0.0	970.9	935.5	
31 Small, Eddy	GBR	6192.9	77.74	6192.9	0.0	887.9	834.9	904.8	787.1	932.6	957.0	888.6	*0.0	
32 Wharrie, Martin	GBR	6002.9	75.36	6002.9	794.5	273.6	827.9	539.7	846.4	962.9	950.8	*0.0	807.1	
33 Rutland, John	GBR	5989.9	75.19	5989.9	907.2	594.5	524.9	916.8	658.8	716.1	848.7	822.9	*0.0	
34 Johnson, Brian	GBR	5907.5	74.16	5907.5	880.9	0.0	992.2	*0.0	558.6	577.1	986.4	915.0	997.3	
35 Brandreth, Phil	GBR	5824.7	73.12	5824.7	883.4	919.4	425.2	907.6	639.4	506.9	870.9	*0.0	671.9	
26 Nichalla Iss	CDD	EE30 0	60.52	EE30 0	E10 2	410.0	020 6	251 5	0/00	720 0	051 5	*0.0	907.4	
36 Nicholls, Ian 37 Conran, Simon	GBR GBR	5538.0 5064.5	69.52 63.58	5538.0 5064.5	510.3 691.3	410.0 871.9	939.6 588.5	251.5 *0.0	848.8 459.9	728.9 498.6	951.5 515.1	*0.0 824.8	897.4 614.4	
38 Mitchell, Peter	GBR	4951.0	62.15	4951.0	997.5	954.0	1000.0	0.0	*0.0	310.3	322.9	996.4	369.9	
39 Ault, Jeremy	GBR	4771.7	59.90	4771.7	724.4	954.0 848.6	736.7	813.1	463.8	443.3	220.9	520.9	*0.0	
40 Harris, Richard	GBR	4656.8	58.46	4656.8	936.3	910.5	421.0	931.1	561.1	896.8	0.0	0.0	*0.0	
41 Fisher, Keith	GBR	2115.1	26.55	2115.1	950.2	891.8	273.1	0.0	0.0	0.0	0.0	0.0	*0.0	
42 Allen, Peter	GBR	1683.6	21.13	1683.6	615.5	0.0	0.0	807.4	0.0	0.0	0.0	*0.0	260.7	
43 Dunster, Chas	GBR	1611.4	20.23	1611.4	0.0	267.0	0.0	0.0	0.0	344.4	1000.0	0.0	*0.0	
44 Jackson, Nick	GBR	179.3	2.25	179.3	179.3	0.0	0.0	0.0	0.0	0.0	0.0	0.0	*0.0	
4.6						_								

2024 Jun 29 - Interglide 2024v2 (Hamilton Farm) Download Comp List Flight Scores Results Round 1 Download all Scores Update Rounds List Refresh Flight Scores HtPlty Round 1 LndgPts Height >75m MtrReStart Ctry Time **Points** Score Penalty Group 1 ReFlight 0 Philippe, Quentin FRA 9:57 50 50 25.0 622.0 1000.0 Gallet, Roman FRA 9:55 50 66 33.0 983.9 612.0 Maxfield, Alex GBR 9:55 45 60 30.0 610.0 980.7 Dickenson, Bob GBR 9:56 45 89 44.5 596.5 959.0 Paddon, Colin GBR 9:49 50 117 58.5 580.5 933.2 GBR 9:52 35 96 48.0 579.0 930.8 Beale, Kevin Brandreth, Phil GBR 9:50 30 141 70.5 549.5 883.4 Conran, Simon GBR 9:56 227 181.0 430.0 691.3 15 Philippe, Paul FRA 6:30 50 78 39.0 401.0 644.6 Group 2 ReFlight 0 Haley, Steve GBR 9:57 50 53 26.5 620.5 1000.0 Cankan, Erel TUR 9:57 45 60 30.0 612.0 986.3 Jeffery, Alex GBR 9:58 50 120 60.0 588.0 947.6 Knowles, Steve GBR 9:51 50 107 53.5 587.5 946.8 Harris, Richard GBR 9:48 50 114 57.0 581.0 936.3 Lipscombe, Alan GBR 9:55 50 160 80.0 565.0 910.5 Wharrie, Martin GBR 9:24 25 192 96.0 493.0 794.5 Ault, Jeremy GBR 9:03 0 187 93.5 449.5 724.4 Dunster, Chas GBR 0 0 0 0.0 0.0 0.0 Group 3 ReFlight 0 Zweers, Peter NED 9:57 50 34 17.0 630.0 1000.0 van Erp, Mike 9:58 79 608.5 965.8 GBR 50 39.5 Haley, Simon GBR 9:55 50 73 36.5 608.5 965.8 9:58 35 99 49.5 583.5 926.1 GBR Matthews, Garry Peychev, Nikolay BUL 9:50 45 115 57.5 577.5 916.6 Duff, Ian GBR 9:40 45 99 49.5 575.5 913.4 Lloyd, Josh GBR 9:06 40 91 45.5 540.5 857.9 Nicholls, Ian GBR 5:49 15 85 42.5 321.5 510.3 Jackson, Nick GBR 3:03 0 140 70.0 113.0 179.3 Group 4 ReFlight 0 Franconville, Philippe FRA 9:58 50 89 44.5 603.5 1000.0 Lloyd, Rick GBR 9:54 50 117 58.5 585.5 970.1 9:54 577.5 956.9 Wicks, Graham GBR 35 103 51.5 Fisher, Keith GBR 9:47 50 127 63.5 573.5 950.2 FRA 9:51 50 146 941.1 Gouillon, Alex 73.0 568.0 Rutland, John GBR 9:50 35 155 77.5 547.5 907.2 GBR 9:58 45 225 175.0 468.0 775.4 Wicks, John Allen, Peter GBR 6:29 20 75 37.5 371.5 615.5 Small, Eddy GBR 0 0 0 0.0 0.0 Group 5 ReFlight 0 de Bliek, Arno NED 9:56 45 64 32.0 609.0 1000.0 GBR 9:52 50 69 34.5 607.5 997.5 Mitchell, Peter Pizanti, Thierry FRA 9:55 50 102 51.0 594.0 975.3 Degouy, Pierre FRA 9:58 45 115 57.5 585.5 961.4 Gallet, Guillaume FRA 9:57 45 126 63.0 579.0 950.7 949.0 GBR 9:53 50 130 65.0 578.0 Devall, Mark Raybone, Mike GBR 9:45 50 156 78.0 557.0 914.6 Johnson, Brian GBR 9:25 25 107 53.5 536.5 880.9

Wicks, John

Fisher, Keith

Ault, Jeremy

Conran, Simon

GBR

GBR

GBR

**GBR** 

9:40

9:38

9:35

9:18

35

0

0

0

146

125

142

135

73.0

62.5

71.0

67.5

542.0

515.5

504.0

490.5

937.7

891.8 871.9

848.6

2024 Jun 29 - Interglide 2024v2 (Hamilton Farm) Download Comp List Flight Scores Results Round 3 Refresh Flight Scores Download all Scores Update Rounds List Round 3 Ctry HtPltv Time LndgPts Height >75m MtrReStart **Points** Penalty Score Group 1 ReFlight 0 NED 1000.0 Zweers, Peter 9:57 50 52 26.0 621.0 75 Llovd, Rick GBR 9:57 35 37.5 594.5 957.3 Dickenson, Bob GBR 9:53 40 96 48.0 585.0 942.0 GBR Nicholls, Ian 9:58 50 129 64.5 583.5 939.6 Raybone, Mike GBR 9:48 40 132 66.0 562.0 904.9 9:55 834.9 Small, Eddy GBR 5 163 81.5 518.5 Knowles, Steve 9:56 0 180 90.0 506.0 814.8 **GBR** GBR 8:55 0 155 77.5 457.5 736.7 Ault, Jeremy Conran, Simon GBR 6:49 20 127 365.5 588.5 63.5 Group 2 ReFlight 0 1000.0 Peychev, Nikolay BUL 9:55 45 578.5 123 61.5 Johnson, Brian GBR 9:50 35 102 51.0 574.0 992.2 Wicks, Graham 9:58 140 70.0 981.8 GBR 40 568.0 Gouillon, Alex FRA 8:26 0 129 64.5 441.5 763.1 Devall, Mark GBR 6:16 50 97 48.5 377.5 652.5 GBR 5:25 0 158 79.0 425.2 Brandreth, Phil 246.0 Paddon, Colin GBR 4:20 0 100 210.0 363.0 50.0 Lipscombe, Alan GBR 45 98 49.0 130.0 224.7 2:14 Jackson, Nick GBR 0.0 0 0 0 0.0 0.0 Group 3 ReFlight 0 van Erp, Mike GBR 9:57 45 103 51.5 590.5 1000.0 586.5 Philippe, Paul FRA 9:54 50 115 57.5 993.2 Pizanti, Thierry FRA 9:57 45 120 582.0 985.6 60.0 Jeffery, Alex GBR 9:55 50 134 67.0 578.0 978.8 de Bliek, Arno NED 9:58 45 138 69.0 574.0 972.0 Matthews, Garry GBR 885.6 9:53 0 140 70.0 523.0 Rutland, John GBR 5:45 20 110 55.0 310.0 524.9 Dunster, Chas GBR 0.0 0.0 0 0 0 0.0 Franconville, Philippe FRA 0 0 0 0.0 0.0 0.0 Group 4 ReFlight 0 GBR 1000.0 Haley, Steve 9:58 50 90 45.0 603.0 Philippe, Quentin FRA 9:58 50 97 48.5 599.5 994.1 FRA 9:53 50 113 586.5 972.6 Gallet, Guillaume 56.5 Maxfield, Alex GBR 9:53 45 105 52.5 585.5 970.9 Duff, Ian 577.0 GBR 9:50 45 58.0 956.8 116 Degouy, Pierre FRA 9:56 40 125 62.5 573.5 951.0 GBR 9:48 30 166 887.2 Wicks, John 83.0 535.0 Cankan, Erel TUR 4:39 0 83 41.5 237.5 393.8 Lloyd, Josh 3:55 10 99 49.5 324.2 GBR 195.5 Group 5 ReFlight 0 Mitchell, Peter GBR 9:52 45 77 38.5 598.5 1000.0 9:56 109 591.5 988.3 Gallet, Roman FRA 50 54.5 Beale, Kevin GBR 9:46 50 155 77.5 558.5 933.1 GBR 9:30 20 189 94.5 495.5 827.9 Wharrie, Martin Haley, Simon GBR 5:27 50 106 53.0 324.0 541.3 252.0 Harris, Richard GBR 4:49 45 164 82.0 421.0 Fisher, Keith GBR 2:53 45 109 54.5 163.5 273.1 Allen, Peter GBR 0 0 0 0.0 0.0 0.0

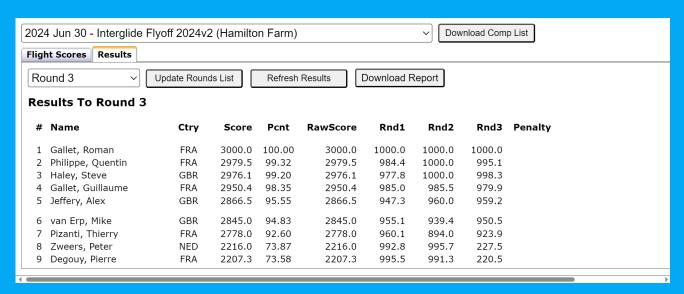
2024 Jun 29 - Interglide 2024v2 (Hamilton Farm) Download Comp List Flight Scores Results Round 5 Update Rounds List Refresh Flight Scores Download all Scores Round 5 HtPlty Ctry Time LndgPts Height >75m MtrReStart Points Score Penalty Group 1 ReFlight 0 Haley, Steve GBR 9:58 50 124 62.0 586.0 1000.0 van Erp, Mike GBR 9:56 50 133 66.5 579.5 988.9 Wicks, Graham GBR 9:57 45 131 65.5 576.5 983.7 BUL 9:49 50 78.0 957.3 Peychev, Nikolay 156 561.0 Jeffery, Alex GBR 9:58 45 173 86.5 556.5 949.6 GBR 9:53 40 155 77.5 555.5 947.9 Beale, Kevin Raybone, Mike GBR 9:48 45 179 89.5 543.5 927.4 Lloyd, Rick GBR 9:24 10 103 51.5 522.5 891.6 Duff, Ian **GBR** 0 0 0 0.0 0.0 0.0 Group 2 ReFlight 0 Cankan, Erel TUR 9:54 50 101 50.5 593.5 1000.0 Paddon, Colin GBR 9:57 50 184 92.0 555.0 935.1 Rutland, John GBR 6:42 50 122 61.0 391.0 658.8 Llovd, Josh GBR 6:17 50 102 51.0 376.0 633.5 NED 5:34 50 Zweers, Peter 96 48.0 336.0 566.1 Conran, Simon GBR 25 196 98.0 459.9 5:46 273.0 Allen, Peter GBR 0 0 0 0.0 0.0 0.0 0 Mitchell, Peter GBR 0 0 0.0 0.0 0.0 Dunster, Chas GBR 0 0 0 0.0 0.0 0.0 Group 3 ReFlight 0 FRA 9:58 50 78 39.0 1000.0 Philippe, Quentin 609.0 Gallet, Roman FRA 9:58 50 105 52.5 595.5 977.8 NED 9:27 40 143 879.3 de Bliek, Arno 71.5 535.5 Gouillon, Alex FRA 9:57 0 158 79.0 518.0 850.5 GBR 25 191 Wharrie, Martin 9:46 95.5 515.5 846.4 Wicks, John GBR 7:42 40 149 74.5 427.5 701.9 Matthews, Garry GBR 5:39 25 156 78.0 286.0 469.6 Ault, Jeremy GBR 5:26 30 147 73.5 282.5 463.8 Jackson, Nick GBR 0 0 0 0.0 0.0 0.0 Group 4 ReFlight 0 Philippe, Paul FRA 9:57 50 84 42.0 605.0 1000.0 GBR 9:57 50 105 52.5 594.5 982.6 Haley, Simon Degouy, Pierre FRA 9:58 50 118 59.0 589.0 973.5 Devall, Mark GBR 9:54 50 120 60.0 584.0 965.2 Maxfield, Alex GBR 9.58 45 123 61.5 581.5 961.1 7:09 Knowles, Steve GBR 50 193 96.5 382.5 632.2 GBR 167 561.1 Harris, Richard 6:28 35 83.5 339.5 Fisher, Keith GBR 0 0 0 0.0 0.0 0.0 Franconville, Philippe 0 FRA 0 0 0.0 0.0 0.0 Group 5 ReFlight 0 GBR 9:55 50 139 69.5 575.5 1000.0 Dickenson, Bob Gallet, Guillaume FRΔ 9:55 50 144 72.0 573.0 995.6 Pizanti, Thierry FRA 9:54 45 146 73.0 566.0 983.4 Nicholls, Ian GBR 8:58 45 189 94.5 488.5 848.8 Small, Eddy GBR 8:26 40 186 93.0 453.0 787.1 Brandreth, Phil GBR 7:07 35 188 94.0 368.0 639.4 Lipscombe, Alan GBR 6:30 40 139 69.5 360.5 626.4 GBR 5:28 50 113 56.5 321.5 558.6 Johnson, Brian

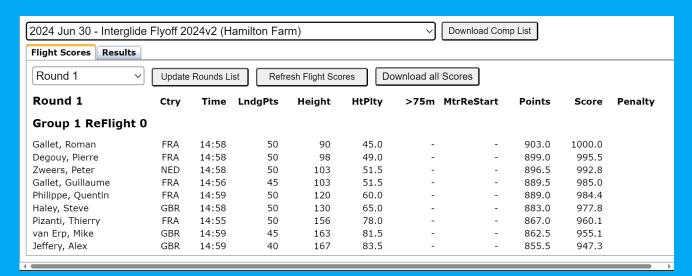
2024 Jun 29 - Interglide 2024v2 (Hamilton Farm)										
Flight Scores Results										
Round 6	Update	Rounds L	ist Refr	esh Flight Sc	ores Do	ownload all	Scores			
Round 6	Ctry	Time	LndgPts	Height	HtPlty	>75m	MtrReStart	Points	Score	Pena
Group 1 ReFlight 0	)									
Gallet, Guillaume	FRA	9:57	45	130	65.0	-	-	577.0	1000.0	
van Erp, Mike	GBR	9:54	45	129	64.5	-	-	574.5	995.6	
Wicks, Graham	GBR	9:57	50	148	74.0	-	-	573.0	993.0	
Dickenson, Bob	GBR	9:54	45	132	66.0	-	-	573.0	993.0	
Paddon, Colin	GBR	9:55	50	153	76.5	-	-	568.5	985.2	
Harris, Richard	GBR	9:07	50	159	79.5	-	-	517.5	896.8	
Matthews, Garry	GBR	8:59	40	155	77.5	-	-	501.5	869.1	
Knowles, Steve	GBR	9:38	0	169	84.5	_	_	493.5	855.2	
Fisher, Keith	GBR	0	0	0	0.0	_	_	0.0	0.0	
Group 2 ReFlight 0										
Gallet, Roman	FRA	9:57	50	121	60.5	_	_	586.5	1000.0	
Maxfield, Alex	GBR	9:59	50	134	67.0	_	-	582.0	992.3	
Small, Eddy	GBR	9:54	45	184	92.0	-	-	547.0	932.6	
Duff, Ian	GBR	9:54	0	142	71.0	-	-	523.0	932.6 891.7	
Johnson, Brian	GBR	5:45	50	113	56.5	_	_	338.5	577.1	
Franconville, Philippe	FRA	5:37	30	106	53.0	_	- -	314.0	535.3	
						-	-			
Ault, Jeremy	GBR	4:47	45	144	72.0	-		260.0	443.3	
Dunster, Chas	GBR	3:46	15	78	39.0	-	-	202.0	344.4	
Mitchell, Peter	GBR	3:52	0	100	50.0	-	-	182.0	310.3	
Group 3 ReFlight 0										
Lloyd, Rick	GBR	9:43	25	137	68.5	-	-	539.5	1000.0	
Wharrie, Martin	GBR	9:30	45	191	95.5	-	-	519.5	962.9	
Gouillon, Alex	FRA	6:47	0	158	79.0	-	-	328.0	607.9	
Lloyd, Josh	GBR	5:04	45	120	60.0	-	-	289.0	535.6	
Brandreth, Phil	GBR	5:50	0	153	76.5	-	-	273.5	506.9	
Conran, Simon	GBR	5:10	40	162	81.0	-	-	269.0	498.6	
Haley, Simon	GBR	4:46	40	127	63.5	-	-	262.5	486.5	
Philippe, Paul	FRA	4:51	0	132	66.0	-	-	225.0	417.0	
Pizanti, Thierry	FRA	0	0	0	0.0	-	-	0.0	0.0	
Group 4 ReFlight 0	)									
Philippe, Quentin	FRA	9:58	45	141	70.5	-	-	572.5	1000.0	
Zweers, Peter	NED	9:57	50	150	75.0	-	-	572.0	999.1	
Degouy, Pierre	FRA	9:58	50	155	77.5	-	-	570.5	996.5	
Jeffery, Alex	GBR	9:55	45	148	74.0	-	-	566.0	988.6	
Peychev, Nikolay	BUL	9:49	45	201	103.0	-	-	531.0	927.5	
Lipscombe, Alan	GBR	9:45	20	170	85.0	-	-	520.0	908.2	
Raybone, Mike	GBR	8:07	50	139	69.5	-	-	467.5	816.5	
Wicks, John	GBR	6:08	45	172	86.0	-	-	327.0	571.1	
Allen, Peter	GBR	0	0	0	0.0	-	-	0.0	0.0	
Group 5 ReFlight 0	)									
Devall, Mark	GBR	9:54	45	112	56.0	-	-	583.0	1000.0	
Haley, Steve	GBR	9:16	50	105	52.5	-	-	553.5	949.3	
Cankan, Erel	TUR	9:56	45	177	88.5	-	-	552.5	947.6	
Beale, Kevin	GBR	8:44	35	133	66.5	_	_	492.5	844.7	
de Bliek, Arno	NED	8:44	0	150	75.0	_	-	449.0	770.1	
Nicholls, Ian	GBR	8:23	5	166	83.0	_	_	425.0	728.9	
Rutland, John	GBR	7:24	45	143	71.5	-	-	417.5	716.1	
Jackson, Nick	GBR	7.24	0	0	0.0	_	_	0.0	0.0	
Juckson, Mick	SDK				3.0			5.0	0.0	
1										

2024 Jun 29 - Interglide 2024v2 (Hamilton Farm) Download Comp List Flight Scores Results Round 7 Update Rounds List Refresh Flight Scores Download all Scores Round 7 Ctry Time LndgPts Height HtPlty >75m MtrReStart Points Penalty Group 1 ReFlight 0 Franconville, Philippe FRA 9:56 50 137 68.5 577.5 1000.0 Nicholls, Ian GBR 9:53 35 157 78.5 549.5 951.5 947.1 Wicks, John GBR 9:47 50 180 90.0 547.0 Knowles, Steve GBR 9:57 10 134 67.0 540.0 935.0 GBR Brandreth, Phil 8:47 35 118 59.0 503.0 870.9 Peychev, Nikolay BUL 5:58 40 162 81.0 317.0 548.9 45 361.0 de Bliek, Arno NED 3:39 111 55.5 208.5 Mitchell, Peter 3:05 40 77 38.5 186.5 322.9 Lloyd, Josh GBR 0 0 0.0 0.0 0 0.0 Group 2 ReFlight 0 Dunster, Chas 9:20 95 47.5 1000.0 GBR 40 552.5 TUR 45 177 Cankan, Erel 9:51 88.5 547.5 990.9 Johnson, Brian GBR 9:30 35 120 60.0 545.0 986.4 971.9 Philippe, Quentin FRA 9:42 20 130 65.0 537.0 961.9 Raybone, Mike GBR 9:43 40 183 91.5 531.5 Lloyd, Rick GBR 8:32 50 133 66.5 495.5 896.8 GBR 3:26 40 131 180.5 326.6 Haley, Simon 65.5 Fisher, Keith GBR 0.0 0 0 0 0.0 0.0 GBR 0 0 0 0.0 0.0 0.0 Jackson, Nick Group 3 ReFlight 0 FRA Gallet, Guillaume 9:55 50 133 66.5 578.5 1000.0 Beale, Kevin GBR 9:56 50 145 72.5 573.5 991.3 988.7 Lipscombe, Alan GBR 9:56 50 148 74.0 572.0 FRA 9:58 40 132 988.7 Degouy, Pierre 66.0 572.0 Duff, Ian GBR 9:51 45 155 77.5 558.5 965.4 Gouillon, Alex FRA 9:50 40 206 885.0 118.0 512.0 Rutland, John GBR 50 848.7 8:47 172 86.0 491.0 Conran, Simon GBR 6:05 20 174 87.0 298.0 515.1 Harris, Richard 0 0.0 GBR 0 0 0.0 0.0 Group 4 ReFlight 0 Haley, Steve GBR 9:58 50 125 62.5 585.5 1000.0 FRA 9:58 152 572.0 976.9 Pizanti, Thierry 50 76.0 Devall, Mark GBR 9:56 50 152 76.0 570.0 973.5 NED Zweers, Peter 9:57 50 172 86.0 561.0 958.1 Jeffery, Alex GBR 9:56 50 173 86.5 559.5 955.5 Maxfield, Alex GBR 6:17 64.0 363.0 619.9 50 128 Gallet, Roman FRA 6:02 0 131 65.5 296.5 506.4 Wicks, Graham GBR 4:58 45 143 71.5 271.5 463.7 Dickenson, Bob GBR 0 0 0 0.0 0.0 0.0 Group 5 ReFlight 0 van Erp, Mike GBR 9:53 50 168 84.0 559.0 1000.0 Matthews, Garry GBR 9:46 35 159 79.5 541.5 968.6 957.0 GBR 9:51 40 192 535.0 Small, Eddv 96.0 Wharrie, Martin GBR 9:38 45 183 91.5 531.5 950.8 25 87 43.5 823.7 Philippe, Paul FRA 7:59 460.5 Paddon, Colin GBR 8:16 50 180 90.0 456.0 815.7 59.5 123.5 220.9 Ault, Jeremy GBR 3:03 0 119 Allen, Peter GBR 0 0 0 0.0 0.0 0.0

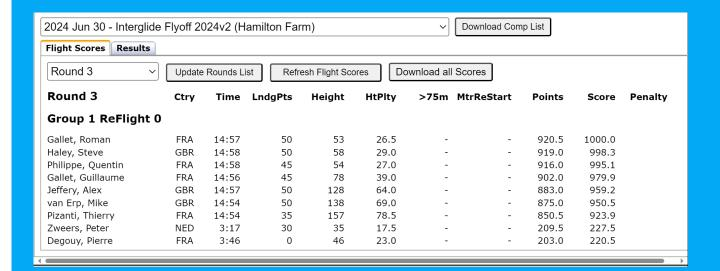
2024 Jun 29 - Interglide 2024v2 (Hamilton Farm) Download Comp List Flight Scores Results Round 8 Update Rounds List Refresh Flight Scores Download all Scores Round 8 Ctry Time LndgPts Height **HtPlty** >75m MtrReStart Points Penalty Score Group 1 ReFlight 0 Degouy, Pierre FRA 9:56 40 131 65.5 570.5 1000.0 Dickenson, Bob GBR 9:57 15 100 50.0 562.0 985.1 Devall, Mark GBR 9:55 50 199 99.5 545.5 956.1 GBR 9:52 542.0 950.0 Haley, Simon 50 200 100.0 Beale, Kevin GBR 9:54 30 169 84.5 539.5 945.6 170 888.6 Small, Eddv GBR 9:52 0 85.0 507.0 Peychev, Nikolay BUL 9:59 40 225 175.0 464.0 813.3 74.0 499.5 Wicks, John GBR 5:24 35 148 285.0 Dunster, Chas GBR 0 0 0 0.0 0.0 0.0 Group 2 ReFlight 0 Cankan, Erel TUR 9:55 45 139 69.5 570.5 1000.0 Mitchell, Peter GBR 9:47 45 127 63.5 568.5 996.4 NED 992.9 Zweers, Peter 9:51 50 149 74.5 566.5 Wicks, Graham GBR 9:55 40 183 91.5 543.5 952.6 de Bliek, Arno 930.7 NED 9:56 50 205 115.0 531.0 Philippe, Paul FRA 9:26 5 121 60.5 510.5 894.8 Duff, Ian GBR 7:40 20 165 82.5 397.5 696.7 Fisher, Keith GBR 0 0 0 0.0 0.0 0.0 Wharrie, Martin GBR 0 0 0 0.0 0.0 0.0 Group 3 ReFlight 0 Pizanti, Thierry FRA 9:58 50 160 80.0 568.0 1000.0 9:58 172 989.4 Haley, Steve GBR 50 86.0 562.0 Lloyd, Josh GBR 9:44 50 165 82.5 551.5 970.9 GBR 9:49 50 186 93.0 546.0 961.2 Raybone, Mike Franconville, Philippe FRA 9:52 5 127 63.5 533.5 939.2 Paddon, Colin GBR 6:18 45 176 88.0 335.0 589.7 Allen, Peter **GBR** 0 0 0 0.0 0.0 0.0 Harris, Richard GBR 0 0 0 0.0 0.0 0.0 Jackson, Nick GBR 0 0 0 0.0 0.0 0.0 Group 4 ReFlight 0 Maxfield, Alex GBR 9:56 45 113 56.5 584.5 1000.0 Lloyd, Rick GBR 9:56 35 123 61.5 569.5 974.3 van Erp, Mike GBR 9:55 50 177 88.5 556.5 952.0 Rutland, John GBR 8:43 40 164 82.0 481.0 822.9 Lipscombe, Alan GBR 7:19 40 153 76.5 402.5 688.6 Philippe, Quentin FRA 6:40 35 176 88.0 347.0 593.6 Ault, Jeremy GBR 6:03 30 177 88.5 304.5 520.9 Brandreth, Phil **GBR** 0 Ω Ω 0.0 0.0 0.0 0 0 0 Nicholls, Ian GBR 0.0 0.0 Group 5 ReFlight 0 GBR 45 1000.0 Jeffery, Alex 9:55 127 63.5 576.5 Matthews, Garry GBR 9:53 50 151 75.5 567.5 984.3 Knowles, Steve GBR 9:53 40 151 75.5 557.5 967.0 Gouillon, Alex FRA 9:54 45 198 99.0 540.0 936.6 Johnson, Brian GBR 9:59 0 143 71.5 527.5 915.0 Gallet, Roman FRA 9:56 50 211 133.0 513.0 889.8 Gallet, Guillaume FRA 9:56 50 219 157.0 489.0 848.2 Conran, Simon GBR 9:19 15 197 98.5 475.5 824.8

#### Fly-Off





2024 Jun 30 - Interglide Flyoff 2024v2 (Hamilton Farm)												
Flight Scores Results												
Round 2 ~	Round 2 Update Rounds List Refresh Flight Scores Download all Scores											
Round 2	Ctry	Time	LndgPts	Height	HtPlty	>75m M	trReStart	Points	Score	Penalty		
Group 1 ReFlight 0												
Gallet, Roman	FRA	14:57	50	28	14.0	-	-	933.0	1000.0			
Zweers, Peter	NED	14:57	50	36	18.0	-	-	929.0	995.7			
Gallet, Guillaume	FRA	14:57	45	45	22.5	-	-	919.5	985.5			
Haley, Steve	GBR	14:58	50	61	30.5	-	-	917.5	983.3			
Degouy, Pierre	FRA	14:59	45	62	31.0	-	-	913.0	978.5			
van Erp, Mike	GBR	12:43	25	117	58.5	-	-	729.5	781.8			
Jeffery, Alex	GBR	11:48	50	99	49.5	-	-	708.5	759.3			
Pizanti, Thierry	FRA	0	0	0	0.0	-	-	0.0	0.0			
Philippe, Quentin	FRA	0	0	0	0.0	-	-	0.0	0.0			
Group 1 ReFlight 1												
Haley, Steve	GBR	14:58	50	46	23.0	-	-	925.0	1000.0			
Philippe, Quentin	FRA	14:58	50	46	23.0	-	-	925.0	1000.0			
Degouy, Pierre	FRA	14:59	45	54	27.0	-	-	917.0	991.3			
Gallet, Guillaume	FRA	14:54	45	68	34.0	-	-	905.0	978.3			
Jeffery, Alex	GBR	14:56	50	116	58.0	-	-	888.0	960.0			
van Erp, Mike	GBR	14:55	50	152	76.0	-	-	869.0	939.4			
Pizanti, Thierry	FRA	14:48	35	192	96.0	-	-	827.0	894.0			
Gallet, Roman	FRA	3:37	35	27	13.5	-	-	238.5	257.8			
Zweers, Peter	NED	0	0	0	0.0	-	-	0.0	0.0			
4												



## Screenshots of the weather report from the nearest weather station

(Just for a rough idea of what the weather was like)

