FAI World Cup and CONTEST Eurotour



World Cup F5J "ROMANIA 100" 2024 Aero Club of Romania Deva, Romania





23.08.2024 - 24.08.2024

Result Report



Key data from the competition

Total number of participants (Np)	93
Number of pilots per group (Npg)	14
Number of preliminary rounds flown (Nrp)	6
Actual number of participants in the fly-off (Nf)	14
Number of fly-off-rounds flown (Nrf)	3
Recommended* number of participants in the fly-off (RNf)	14
Specific weather/airfield conditions (% of last* would be in FO)	98,59%
Specific weather/airfield conditions (% @ 30% of participants)	96,21%
Q (Size Np/47 x Rounds Nrp/10 x Groupsize Npg/RNf + Nrf/3 x min(Nf;RNF)/RNf)	218,72%
Number of participating nations	22
Number of Senior	65
Number of Senior 65+	12
Number of Junior	16
Number of Male	90
Number of Female	3

<u>A request to everyone:</u> In order for reports with pictures to be published here, we rely on organizers and participants to send information to tm.f5j@contest-modellsport.de. Thank you for your help and understanding.

The senior winners are:



1. Place GRE Christos Ntanavaras (junior)

2. Place GER Sebastian Feigl

3. Place FRA Nicolas Chansard (junior)

The junior winners are:



Place GRE Christos Ntanavaras
 Place FRA Nicolas Chansard
 Place GER Leonard Bednarz

The female winners are:

(No picture available)

1. Place GER Anne Janzer

2. Place GER Anna Schütz

3. Place FRA Marie-Ange Groz

The senior 65+ winners are:

(No picture available)

1. Place FRA Gilles Bechepay

2. Place GER Peter Feigl

3. Place GBR Robert Dickenson

And the special winner and unlucky guy at the same time is:

1. Place CRO Arijan Hucaljuk

Great cinema

Dear Arijan, without a doubt you have shown the world how F5J flying can be pushed to the limit. 6 perfect flights with 1000 points in the preliminary rounds with flight times of 2x 9:59 and 4x 9:58, 6x 50 landing points and take-off heights of 8m, 3m, 11m, 36 m, 41 m and 5m. That is an average take-off height of just 17 m. And that already includes the 1000-point drop flight. Without the drop flight it would only be 12.6 m average take-off height... It doesn't get any better than that. And then you showed in the fly-off that, contrary to all the rumours, you also have human nerves. But maybe you just want to fly spectacularly for the sake of fun? Maybe without that, a win might not be valuable enough for you. Whatever. Congratulations on the successful flight with the lowest takeoff altitude ever seen at a FAI World Cup.



https://www.contest-eurotour.com/category-f5j/#Deva_3m_launch

Just a few more pictures













A few links about further information about the competition

Note: These links were working at the time of writing. These links are "not" updated. So they may no longer be available in the future:

Because it is the preliminary competition for the European Championship, there will be many reports on many social media. Below, therefore, there is only one link to the different news groups. If you access the links below at a later time than the competition date, please scroll down to August 23 and 24, 2024 to find the relevant information. So here is just a selection. I hope that's OK?

Homepage organizer https://frmd.ro/international-competitions-in-romania

F5J ECH 2024 https://www.facebook.com/profile.php?id=61558155698856& rdc=1& rdr

F5J News https://www.facebook.com/groups/2810764732547593

UK https://www.facebook.com/groups/125851691340278

FIN https://www.facebook.com/groups/505350499580957

DEN https://www.facebook.com/groups/1927262590743320

GRE https://www.facebook.com/groups/682754938422089

FRA https://www.facebook.com/groups/1498951783680240

SWE https://www.facebook.com/groups/F5J.Sweden

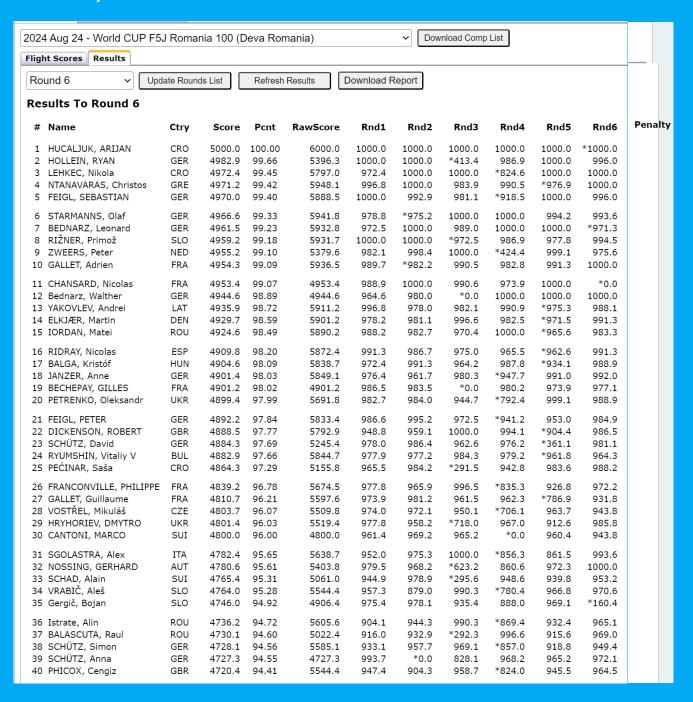
Pictures or Screenshots about raw data of the competition

You can find the original results at the following link:

http://www.gliderscore.com/OnLineScores.aspx

Many thanks to Gerry Carter at GliderScore.com for permission to publish the data from his homepage.

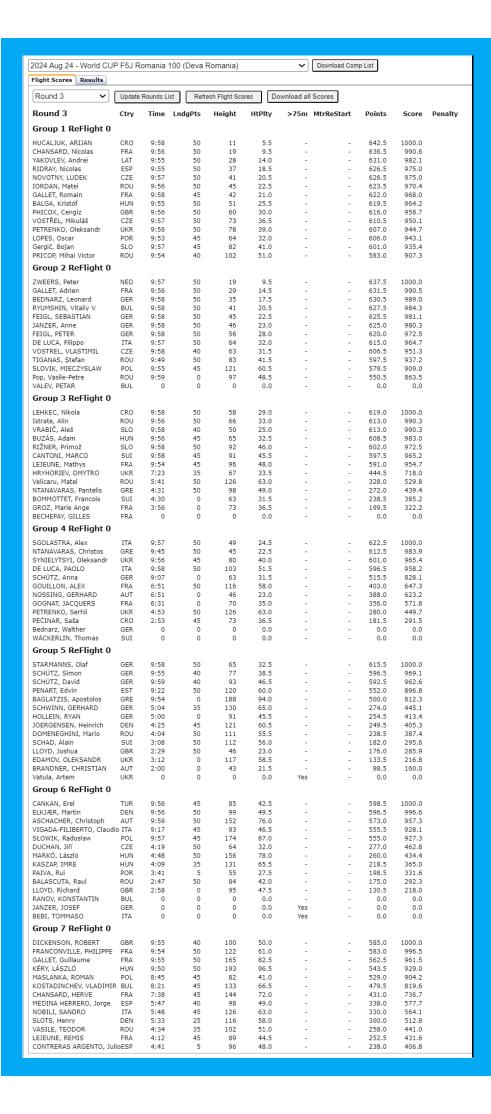
Preliminary rounds



41 LOPES, Oscar	POR	4704.8	94.10	5166.7	955.8	977.1	943.1	*461.9	869.2	959.6
42 ASCHACHER, Christoph	AUT	4704.7	94.09	4704.7	957.3	*0.0	957.3	866.5	946.6	977.0
43 MASLANKA, ROMAN	POL	4703.5	94.07	5089.2	946.5	962.5	904.2	947.9	*385.7	942.4
44 KASZAP, IMRE	HUN	4703.2	94.06	5068.2	1000.0	996.8	*365.0	778.7	964.2	963.5
45 BUZÁS, Adam	HUN	4702.2	94.04	4702.2	1000.0	*0.0	983.0	747.3	981.2	990.7
·										
46 SYNIELYTSYI, Oleksandr	UKR	4680.3	93.61	5150.4	980.2	760.9	965.4	*470.1	975.4	998.4
47 LEJEUNE, Mathys	FRA	4675.8	93.52	5578.5	*902.7	924.5	954.7	923.0	917.9	955.7
48 PENART, Edvin	EST	4661.8	93.24	5342.7	889.9	973.1	896.8	*680.9	942.2	959.8
49 DE LUCA, PAOLO	ITA	4661.1	93.22	5448.5	917.5	926.6	958.2	*787.4	876.2	982.6
50 LEJEUNE, REMIS	FRA	4649.5	92.99	5081.1	955.1	962.1	*431.6	863.8	922.8	945.7
51 CHANSARD, HERVE	FRA	4640.4	92.81	5377.1	952.4	913.3	*736.7	942.8	920.3	911.6
52 PRICOP, Mihai Victor	ROU	4630.5	92.61	5361.8	909.7	948.3	907.3	*731.3	953.3	911.9
53 VIGADA-FILIBERTO, Claud	io ITA	4625.5	92.51	5433.3	941.2	942.7	928.1	*807.8	828.6	984.9
54 LLOYD, Joshua	GBR	4605.8	92.12	4891.7	977.8	964.0	*285.9	771.4	930.7	961.9
55 TIGANAS, Ştefan	ROU	4591.9	91.84	5389.8	940.7	863.4	937.2	*797.9	895.7	954.9
EC CONTREDAG ARCENTO 1	l:- FCD	4574.5	01.40	4001 3	052.6	001.0	*406.0	7145	045.1	070.4
56 CONTRERAS ARGENTO, Ju		4574.5	91.49	4981.3	953.6	981.9	*406.8	714.5	945.1	979.4
57 PAIVA, Rui	POR	4566.9	91.34	4898.5	990.5	988.0	*331.6	620.2	972.2	996.0
58 KÉRY, LÁSZLÓ	HUN	4554.3	91.09	5365.7	882.2	941.8	929.0	928.8	*811.4	872.5
59 BAGLATZIS, Apostolos	GRE	4521.8	90.44	4521.8	960.6	*0.0	812.3	921.0	881.4	946.5
60 Pop, Vasile-Petre	ROU	4517.2	90.34	5074.2	912.2	957.0	863.5	829.2	955.3	*557.0
61 GOGNAT, JACQUERS	FRA	4515.5	90.31	5087.3	975.6	927.3	*571.8	794.1	938.7	879.8
62 GOUILLON, ALEX	FRA	4512.6	90.25	5159.9	906.4	946.5	*647.3	823.9	888.0	947.8
63 SLOVIK, MIECZYSLAW	POL	4443.6	88.87	4915.3	908.0	915.7	909.0	*471.7	822.0	888.9
64 DUCHAN, Jiří	CZE	4421.2	88.42	4421.2	979.5	*0.0	462.8	1000.0	992.9	986.0
65 CANKAN, Erel	TUR	4360.9	87.22	4510.9	956.8	958.4	1000.0	930.1	515.6	*150.0
66 LLOYD, Richard	GBR	4358.2	87.16	4576.2	970.7	987.2	*218.0	554.9	886.4	959.0
67 DE LUCA, Filippo	ITA	4345.9	86.92	4656.9	968.6	443.8	964.7	968.8	*311.0	1000.0
68 SCHWINN, GERHARD	GER	4332.6	86.65	4777.7	904.6	513.9	*445.1	981.5	968.2	964.4
69 GROZ, Marie Ange	FRA	4329.6	86.59	4651.8	922.4	960.0	*322.2	727.6	774.9	944.7
70 Vatula, Artem	UKR	4290.0	85.80	4290.0	878.5	809.8	*0.0	755.6	947.7	898.4
71 PERI TOMMACO	TTA	4275.2	05 50	4275.2	1000.0	002.7	*0.0	FF0.3	702.0	020.2
71 BEBI, TOMMASO	ITA	4275.2	85.50	4275.2 4371.6	1000.0 *171.0	993.7	*0.0	559.3	792.9 975.4	929.3 994.4
72 VOSTREL, VLASTIMIL 73 Velicaru, Matei	CZE ROU	4200.6	84.01		874.4	314.7 846.5	951.3 *529.8	964.8 645.5	973.4 893.5	929.3
74 PETRENKO, Serhii		4189.2	83.78	4719.0	929.4	924.9	*449.7		542.8	988.1
75 SŁOWIK, Radosław	UKR POL	4183.7 4109.1	83.67 82.18	4633.4 4596.7	929.4 853.7	*487.6	927.3	798.5 529.8	542.8 876.6	988.1
76 KOSTADINCHEV, VLADIMIR		4067.7	81.35	4067.7	956.8	377.5	819.6	931.2	982.6	*0.0
77 RANOV, KONSTANTIN	BUL	4024.4	80.49	4024.4	949.8	979.7	*0.0	790.4	372.2	932.3
78 VASILE, TEODOR	ROU	4008.7	80.17	4449.7	913.8	940.8	*441.0	640.6	639.7	873.8
79 MARKÓ, László	HUN	3981.0	79.62	3981.0	963.6	933.2	434.4	696.8	953.0	*0.0
80 NOVOTNY, LUDEK	CZE	3940.4	78.81	3940.4	0.0	998.4	975.0	967.0	*0.0	1000.0
81 WÄCKERLIN, Thomas	SUI	3936.8	78.74	3936.8	983.3	994.4	0.0	977.3	*0.0	981.8
82 DOMENEGHINI, Mario	ROU	3896.1	77.92	3899.2	*3.1	932.1	387.4	678.5	978.7	919.4
83 NTANAVARAS, Pantelis	GRE	3878.6	77.57	3878.6	887.9	*0.0	439.4	662.4	945.9	943.0
84 JANZER, JOSEF	GER	3856.2	77.12	3856.2	959.9	973.7	0.0	1000.0	922.6	*0.0
85 BOMMOTTET, Francois	SUI	3753.3	75.07	3993.4	865.7	989.7	385.2	591.0	921.7	*240.1
86 BRANDNER, CHRISTIAN	AUT	3706.9	74.14	3808.2	*101.3	988.1	160.0	596.0	965.2	997.6
87 SLOTS, Henry	DEN	3538.7	70.77	3715.7	931.7	446.9	512.8	740.4	906.9	*177.0
88 NOBILI, SANDRO	ITA	3514.9	70.30	3514.9	923.9	940.3	564.1	234.9	851.7	*0.0
89 MEDINA HERRERO, Jorge	ESP	3512.8	70.26	3512.8	942.6	144.2	577.7	*0.0	873.7	974.6
90 EDAMOV, OLEKSANDR	UKR	3188.1	63.76	3188.1	962.0	*0.0	216.8	939.1	873.1	197.1
·										
91 JOERGENSEN, Heinrich	DEN	3046.1	60.92	3266.3	*220.2	310.1	405.3	788.0	657.1	885.6
92 GALLET, Romain	FRA	2758.3	55.17	2758.3	4.7	0.0	968.0	795.7	*0.0	989.9
93 VALEV, PETAR	BUL	2387.1	47.74	2387.1	920.1	0.0	0.0	530.6	936.4	*0.0

2024 Aug 24 - World CUF	P F5J R	omania '	100 (Deva l	Romania)		~	Download Com	ıp List		
Flight Scores Results										
Round 1	Update	Rounds Li	st Refr	esh Flight Sco	ores Do	wnload all	Scores			
Round 1	Ctry	Time	LndgPts	Height	HtPlty	>75m	MtrReStart	Points	Score	Penalty
Group 1 ReFlight 0										
FEIGL, SEBASTIAN PAIVA, Rui	GER POR	9:58 9:57	50 50	24 34	12.0 17.0	-	-	636.0 630.0	1000.0 990.5	
NOSSING, GERHARD	AUT	9:57	50	48	24.0	-	-	623.0	979.5	
RYUMSHIN, Vitaliy V VOSTŘEL, Mikuláš	BUL CZE	9:55 9:55	50 50	46 51	25.5	-	-	622.0 619.5	977.9 974.0	
LEHKEC, Nikola BALGA, Kristóf	CRO HUN	9:55 9:56	50 45	53 45	26.5 22.5	-	-	618.5 618.5	972.4 972.4	
BAGLATZIS, Apostolos LEJEUNE, REMIS	GRE FRA	9:52 9:54	50 45	62 63	31.0 31.5	-	-	611.0 607.5	960.6 955.1	
MASLANKA, ROMAN MEDINA HERRERO, Jorge	POL ESP	9:56 9:53	45 45	78 77	39.0 38.5	-	-	602.0 599.5	946.5 942.6	
SCHÜTZ, Simon	GER	9:52	45	87	43.5	-	-	593.5	933.1	
GOUILLON, ALEX SŁOWIK, Radosław	FRA POL	9:56 9:58	45 0	129 110	64.5 55.0	-	-	576.5 543.0	906.4 853.7	
Group 2 ReFlight 0										
HUCALJUK, ARIJAN	CRO NED	9:59 9:53	50 50	8 19	4.0 9.5	-	-	645.0 633.5	1000.0 982.1	
ZWEERS, Peter ELKJÆR, Martin	DEN	9:56	50	30	15.0	-	-	631.0	978.2	
VRABIČ, Aleš LOPES, Oscar	SLO POR	9:57 9:54	45 45	49 45	24.5 22.5	-	-	617.5 616.5	957.3 955.8	
SCHAD, Alain	SUI	9:56	50	73	36.5	-	-	609.5	944.9	
SLOTS, Henry PETRENKO, Serhii	DEN UKR	9:55 9:58	35 35	58 67	29.0 33.5	-	-	601.0 599.5	931.7 929.4	
VALEV, PETAR SCHWINN, GERHARD	BUL GER	9:56 9:57	45 15	95 57	47.5 28.5	-	-	593.5 583.5	920.1 904.6	
Velicaru, Matei	ROU	9:50	40	132	66.0	-	-	564.0	874.4	
Group 3 ReFlight 0	_									
RIŽNER, Primož RIDRAY, Nicolas	SLO ESP	9:58 9:57	50 50	24 33	12.0 16.5	-	-	636.0 630.5	1000.0 991.3	
FEIGL, PETER	GER	9:56 9:57	45 50	27 44	13.5 22.0	-	-	627.5 625.0	986.6	
PETRENKO, Oleksandr DUCHAN, Jiří	CZE	9:58	50	50	25.0	-	-	623.0	982.7 979.5	
GOGNAT, JACQUERS CANTONI, MARCO	FRA SUI	9:55 9:56	50 50	49 69	24.5 34.5	-	-	620.5 611.5	975.6 961.4	
CONTRERAS ARGENTO, Juli SGOLASTRA, Alex		9:56 9:55	25 50	29 79	14.5 39.5	-	-	606.5 605.5	953.6 952.0	
DICKENSON, ROBERT	GBR	9:55	40	79 67	39.5	-	-	603.5	952.0 948.8	
SLOVIK, MIECZYSLAW PENART, Edvin	POL EST	9:55 9:57	35 0	105 62	52.5 31.0	-	-	577.5 566.0	908.0 889.9	
DOMENEGHINI, Mario	ROU	4	0	4	2.0	-	-	2.0	3.1	
Group 4 ReFlight 0										
HOLLEIN, RYAN SCHÜTZ, Anna	GER GER	9:57 9:52	50 50	20 18	10.0 9.0	-	-	637.0 633.0	1000.0 993.7	
GALLET, Adrien	FRA	9:55	50	29	14.5	-	-	630.5	989.7	
STARMANNS, Olaf SCHÜTZ, David	GER GER	9:57 9:54	35 45	17 32	8.5 16.0	-	-	623.5 623.0	978.8 978.0	
JANZER, Anne Bednarz, Walther	GER GER	9:56 9:51	45 50	38 53	19.0 26.5	-	-	622.0 614.5	976.4 964.6	
JANZER, JOSEF	GER	9:56	30	29	14.5	-	-	611.5	959.9	
CANKAN, Erel DE LUCA, PAOLO	TUR ITA	9:57 9:56	35 45	45 113	22.5 56.5	-	-	609.5 584.5	956.8 917.5	
PRICOP, Mihai Victor KÉRY, LÁSZLÓ	ROU HUN	9:54 9:53	40 35	109 132	54.5 66.0	-	-	579.5 562.0	909.7 882.2	
BOMMOTTET, Francois	SUI	9:57	0	91	45.5	-	-	551.5	865.7	
NOVOTNY, LUDEK Group 5 ReFlight 0	CZE	0	0	0	0.0	-	-	0.0	0.0	
BEBI, TOMMASO	ITA	9:58	50	33	16.5	_	_	631.5	1000.0	
YAKOVLEV, Andrei	LAT	9:57	50	35	17.5	-	-	629.5	996.8	
BECHEPAY, GILLES WÄCKERLIN, Thomas	FRA SUI	9:53 9:56	45 50	30 50	15.0 25.0	-	-	623.0 621.0	986.5 983.3	
FRANCONVILLE, PHILIPPE LLOYD, Richard	FRA GBR	9:53 9:57	45 45	41 58	20.5 29.0	-	-	617.5 613.0	977.8 970.7	
CHANSARD, HERVE	FRA	9:51	50	79	39.5	-	-	601.5	952.4	
NOBILI, SANDRO GROZ, Marie Ange	ITA FRA	9:59 9:51	45 25	121 67	60.5 33.5	-	-	583.5 582.5	923.9 922.4	
BALASCUTA, Raul Istrate, Alin	ROU ROU	9:53 9:23	50 45	129 74	64.5 37.0	-	-	578.5 571.0	916.0 904.1	
VOSTREL, VLASTIMIL	CZE	2:02	0	28	14.0	-	-	108.0	171.0	
BRANDNER, CHRISTIAN GALLET, Romain	AUT FRA	1:22	0	36 6	18.0 3.0	-	-	64.0 3.0	101.3 4.7	
Group 6 ReFlight 0										
KASZAP, IMRE	HUN FRA	9:56 9:56	50 50	27 41	13.5 20.5	-	-	632.5 625.5	1000.0 988.9	
CHANSARD, Nicolas SYNIELYTSYI, Oleksandr	UKR	9:53	50	46	23.0	-	-	620.0	980.2	
LLOYD, Joshua HRYHORIEV, DMYTRO	GBR UKR	9:53 9:58	50 50	49 59	24.5 29.5	-	-	618.5 618.5	977.8 977.8	
Gergič, Bojan	SLO FRA	9:57 9:53	45 50	50 54	25.0 27.0	-	-	617.0 616.0	975.4 973.9	
GALLET, Guillaume MARKÓ, László	HUN	9:58	50	77	38.5	-	-	609.5	963.6	
EDAMOV, OLEKSANDR ASCHACHER, Christoph	UKR AUT	9:51 9:58	40 45	45 75	22.5 37.5	-	-	608.5 605.5	962.0 957.3	
TIGANAS, Ştefan	ROU	9:54	45	88	44.0	-	-	595.0	940.7	
VASILE, TEODOR Pop, Vasile-Petre	ROU ROU	9:52 9:58	40 25	108 92	54.0 46.0	-	-	578.0 577.0	913.8 912.2	
Croup 7 Poblight 0	FRA	9:32	45	92	46.0	-	-	571.0	902.7	
Group 7 ReFlight 0	ним	0.57	En	10	0.0			630 A	1000.0	
BUZĀS, Adam NTANAVARAS, Christos	GRE	9:57 9:57	50 50	18 22	9.0 11.0	-	-	638.0 636.0	1000.0 996.8	
IORDAN, Matei BEDNARZ, Leonard	ROU GER	9:58 9:54	50 45	35 37	17.5 18.5	-	-	630.5 620.5	988.2 972.5	
DE LUCA, Filippo	ITA	9:57	50	58	29.0	-	-	618.0	968.6	
PEĆINAR, Saša KOSTADINCHEV, VLADIMIR	CRO BUL	9:57 9:53	45 35	52 35	26.0 17.5	-	-	616.0 610.5	965.5 956.8	
RANOV, KONSTANTIN PHICOX, Cengiz	BUL	9:55 9:52	40 45	58 65	29.0 32.5	-	-	606.0 604.5	949.8 947.4	
VIGADA-FILIBERTO, Claudi	o ITA	9:55	50	89	44.5	-	-	600.5	941.2	
NTANAVARAS, Pantelis Vatula, Artem	GRE UKR	9:57 9:53	0 5	61 75	30.5 37.5	-	-	566.5 560.5	887.9 878.5	
			45	77	38.5			140.5	220.2	

2024 Aug 24 - World CUP	F5J R	lomania	100 (Deva	Romania)		~	Download Com	p List		
Flight Scores Results										
Round 2	Update	Rounds L	ist Refr	esh Flight Sco	res	wnload all	Scores			
Round 2	Ctry	Time	LndgPts	Height	HtPlty	>75m	MtrReStart	Points	Score	Penalty
Group 1 ReFlight 0										
HUCALJUK, ARIJAN	CRO	9:58	50	3	1.5	-	-	646.5	1000.0	
GALLET, Adrien STARMANNS, Olaf	FRA GER	9:55 9:58	50 45	20 25	10.0 12.5	-	-	635.0 630.5	982.2 975.2	
VOSTŘEL, Mikuláš NOSSING, GERHARD	CZE	9:56 9:58	50 50	35 44	17.5 22.0	-	-	628.5 626.0	972.1 968.2	
FRANCONVILLE, PHILIPPE	FRA	9:54	45	29	14.5	-	-	624.5	965.9	
HRYHORIEV, DMYTRO VIGADA-FILIBERTO, Claudio	UKR o ITA	9:55 9:55	50 50	51 71	25.5 35.5	-	-	619.5 609.5	958.2 942.7	
GOGNAT, JACQUERS CHANSARD, HERVE	FRA FRA	9:42 9:45	40 45	45 79	22.5 39.5	-	-	599.5 590.5	927.3 913.3	
JOERGENSEN, Heinrich	DEN	3:56	20	111	55.5	-	-	200.5	310.1	
ASCHACHER, Christoph VALEV, PETAR	AUT BUL	0	0	0	0.0	Yes	-	0.0	0.0	
Group 2 ReFlight 0										
HOLLEIN, RYAN	GER	9:58	50	23	11.5	-	-	636.5	1000.0	
ZWEERS, Peter BECHEPAY, GILLES	NED FRA	9:55 9:53	50 50	19 34	9.5 17.0	-		635.5 626.0	998.4 983.5	
IORDAN, Matei	ROU	9:55	50	39	19.5	-	-	625.5	982.7	
CONTRERAS ARGENTO, Juli ELKJÆR, Martin	DEN	9:54 9:53	50 45	38 27	19.0 13.5	-	-	625.0 624.5	981.9 981.1	
YAKOVLEV, Andrei	LAT	9:51	50 E0	37	18.5	-	-	622.5	978.0	
RYUMSHIN, Vitaliy V DICKENSON, ROBERT	BUL GBR	9:51 9:52	50 50	38 63	19.0 31.5	-	-	622.0 610.5	977.2 959.1	
GOUILLON, ALEX MARKÓ, László	FRA HUN	9:48 9:55	45 30	61 62	30.5 31.0	-	-	602.5 594.0	946.5 933.2	
LEJEUNE, Mathys	FRA	9:53	45	99	49.5	-	-	588.5	924.5	
Vatula, Artem	UKR	8:55	10	59	29.5	-	-	515.5	809.8	
Group 3 ReFlight 0	CD5								1000	
NTANAVARAS, Christos BEBI, TOMMASO	GRE ITA	9:58 9:58	50 50	14 22	7.0 11.0	-	-	641.0 637.0	1000.0 993.7	
FEIGL, SEBASTIAN	GER	9:59	50 50	25	12.5	-	-	636.5	992.9	
RIDRAY, Nicolas GALLET, Guillaume	ESP FRA	9:57 9:55	50 50	29 32	14.5 16.0	-	-	632.5 629.0	986.7 981.2	
RANOV, KONSTANTIN SCHAD, Alain	BUL	9:55 9:58	50 50	34 41	17.0 20.5	-	-	628.0 627.5	979.7 978.9	
Gergič, Bojan	SLO	9:59	50	44	22.0	-	-	627.0	978.1	
MASLANKA, ROMAN JANZER, Anne	POL GER	9:56 9:58	45 50	48 63	24.0 31.5	-	-	617.0 616.5	962.5 961.7	
DOMENEGHINI, Mario	ROU	9:52	50	89	44.5	-	-	597.5	932.1	
DE LUCA, PAOLO VRABIČ, Aleš	ITA SLO	9:57 9:59	30 0	66 71	33.0 35.5	-	-	594.0 563.5	926.6 879.0	
Group 4 ReFlight 0										
RIŽNER, Primož	SLO	9:58	50	29	14.5	-	-	633.5	1000.0	
KASZAP, IMRE	HUN	9:57 9:56	50 50	31 36	15.5 18.0	-	-	631.5 628.0	996.8 991.3	
BALGA, Kristóf BOMMOTTET, Francois	SUI	9:57	50	40	20.0	-	-	627.0	989.7	
BRANDNER, CHRISTIAN PEĆINAR, Saša	AUT CRO	9:57 9:57	50 50	42 47	21.0 23.5	-	-	626.0 623.5	988.1 984.2	
LOPES, Oscar	POR	9:57	50	56	28.0	-	-	619.0	977.1	
PENART, Edvin CANTONI, MARCO	EST SUI	9:58 9:57	50 45	63 56	31.5 28.0	-	-	616.5 614.0	973.1 969.2	
LEJEUNE, REMIS	FRA	9:53	50	67	33.5	-	-	609.5	962.1	
VASILE, TEODOR BALASCUTA, Raul	ROU ROU	9:54 9:52	50 50	96 102	48.0 51.0	-	-	596.0 591.0	940.8 932.9	
TIGANAS, Ştefan	ROU	9:53	5	102	51.0	-	-	547.0	863.4	
Group 5 ReFlight 0	GER	0	0	0	0.0	-	-	0.0	0.0	
LEHKEC, Nikola	CRO	9:59	50	43	21.5			627.5	1000.0	
SCHÜTZ, David	GER	9:58	40	38	19.0	-	-	619.0	986.4	
Bednarz, Walther KÉRY, LÁSZLÓ	GER HUN	9:55 9:54	45 45	50 96	25.0 48.0	-	-	615.0 591.0	980.0 941.8	
PHICOX, Cengiz	GBR	9:53	0	51	25.5	-	-	567.5	904.3	
SYNIELYTSYI, Oleksandr SCHWINN, GERHARD	UKR GER	8:09 5:46	50 0	123 47	61.5 23.5	-	-	477.5 322.5	760.9 513.9	
DE LUCA, Filippo	ITA	4:40	25	53	26.5	-	-	278.5	443.8 314.7	
VOSTREL, VLASTIMIL MEDINA HERRERO, Jorge	CZE ESP	3:39 1:45	0	43 29	21.5 14.5	-	-	197.5 90.5	314.7 144.2	
DUCHAN, Jiří GALLET, Romain	CZE FRA	0	0	0	0.0	Yes	-	0.0	0.0	
EDAMOV, OLEKSANDR	UKR	0	0	0	0.0	-	-	0.0	0.0	
Group 6 ReFlight 0										
BEDNARZ, Leonard	GER	9:52	50	31	15.5	-	-	626.5	1000.0	
NOVOTNY, LUDEK FEIGL, PETER	CZE GER	9:56 9:56	50 50	41 45	20.5 22.5	-	-	625.5 623.5	998.4 995.2	
LLOYD, Richard	GBR	9:56	50	55	27.5	-	-	618.5	987.2	
PETRENKO, Oleksandr LLOYD, Joshua	UKR GBR	9:56 9:55	50 40	59 62	29.5 31.0	-	-	616.5 604.0	984.0 964.0	
GROZ, Marie Ange	FRA	9:55	40	67	33.5	-	-	601.5	960.0	
CANKAN, Erel SCHÜTZ, Simon	TUR GER	9:55 9:49	40 50	69 78	34.5 39.0	-	-	600.5 600.0	958.4 957.7	
PETRENKO, Serhii SŁOWIK, Radosław	UKR POL	9:50 5:13	25 30	71 75	35.5 37.5	-	-	579.5 305.5	924.9 487.6	
SLOTS, Henry	DEN	5:08	0	56	28.0	-	-	280.0	446.9	
BUZÁS, Adam	HUN	0	0	0	0.0	Yes	-	0.0	0.0	
Group 7 ReFlight 0										
CHANSARD, Nicolas WÄCKERLIN, Thomas	FRA SUI	9:58 9:58	50 50	38 45	19.0 22.5	-	-	629.0 625.5	1000.0 994.4	
PAIVA, Rui	POR	9:56	50	49	24.5	-	-	621.5	988.0	
SGOLASTRA, Alex JANZER, JOSEF	ITA GER	9:57 9:58	45 35	57 41	28.5 20.5	-	-	613.5 612.5	975.3 973.7	
Pop, Vasile-Petre	ROU	9:59	40	74	37.0	-	-	602.0	957.0	
PRICOP, Mihai Victor Istrate, Alin	ROU	9:54 9:57	45 30	85 66	42.5 33.0	-	-	596.5 594.0	948.3 944.3	
NOBILI, SANDRO	ITA	9:58	40 30	93	46.5	-	-	591.5	940.3	
SLOVIK, MIECZYSLAW Velicaru, Matei	POL ROU	9:55 9:58	0	98 131	49.0 65.5	-	-	576.0 532.5	915.7 846.5	
KOSTADINCHEV, VLADIMIR	BUL	4:22 0	0	49 0	24.5 0.0	-	-	237.5	377.5	
BAGLATZIS, Apostolos NTANAVARAS, Pantelis	GRE	0	0	0	0.0	-	-	0.0	0.0	

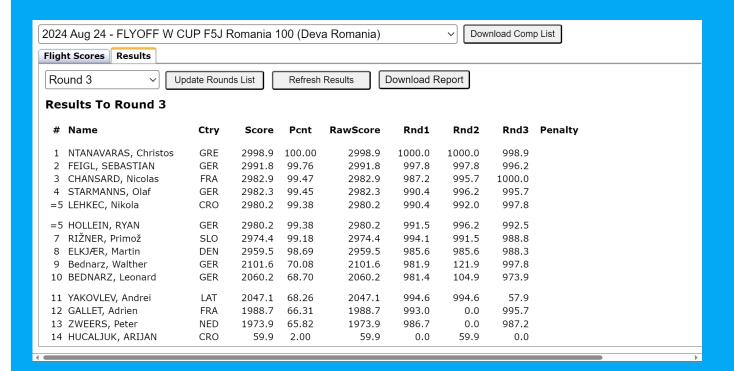


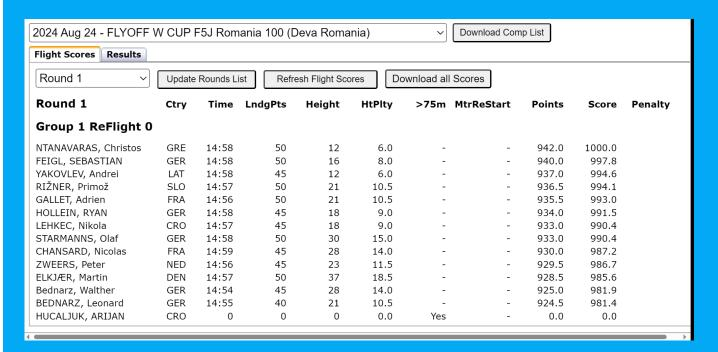
light Scores Results			loo (beva i	Romania)			Download Com	ip List		
Round 4	Update	Rounds Lis	st Refre	esh Flight Sco	res Do	ownload all S	cores			
cound 4	Ctry	Time	LndgPts	Height	HtPlty	>75m /	4trReStart	Points	Score	Penalt
Group 1 ReFlight 0	7		g. to	giit					30010	· count
UCALJUK, ARIJAN	CRO	9:58	50	36	18.0			630.0	1000.0	
LKJÆR, Martin	DEN	9:57	50	56	28.0	-	-	619.0	982.5	
CHÜTZ, Anna EIGL, PETER	GER GER	9:58 9:46	50 35	76 56	38.0 28.0	-	-	610.0 593.0	968.2 941.2	
ANKAN, Erel	TUR	9:57	50	122	61.0	-	-	586.0	930.1	
EJEUNE, Mathys Jergič, Bojan	FRA SLO	9:55 9:58	40 50	107 177	53.5 88.5	-	-	581.5 559.5	923.0 888.0	
GOLASTRA, Alex	ITA	8:53	45	77	38.5	-	-	539.5	856.3	
EHKEC, Nikola ANOV, KONSTANTIN	CRO BUL	8:38 8:19	50 45	97 92	48.5 46.0	-	-	519.5 498.0	824.6 790.4	
DERGENSEN, Heinrich	DEN	8:58	45	173	86.5	-	-	496.5	788.0	
RANDNER, CHRISTIAN OBILI, SANDRO	AUT ITA	7:14 3:48	0	117 160	58.5 80.0	-	-	375.5 148.0	596.0 234.9	
EDINA HERRERO, Jorge	ESP	0	0	0	0.0	-	-	0.0	0.0	
iroup 2 ReFlight 0										
TARMANNS, Olaf	GER	9:59	50	77	38.5	-	-	610.5	1000.0	
AKOVLEV, Andrei CHÜTZ, David	LAT GER	9:57 9:56	50 50	84 100	42.0 50.0	-	-	605.0 596.0	990.9 976.2	
E LUCA, Filippo	ITA	9:57	50	111	55.5	-	-	591.5	968.8	
ALLET, Guillaume OSTADINCHEV, VLADIMIR	FRA BUL	9:52 9:56	50 50	109 155	54.5 77.5	-	-	587.5 568.5	962.3 931.2	
OUILLON, ALEX	FRA	9:43	20	200	100.0	-	-	503.0	823.9	
ETRENKO, Serhii EBI, TOMMASO	UKR ITA	8:08 5:46	50 50	101 109	50.5 54.5	-	-	487.5 341.5	798.5 559.3	
ŁOWIK, Radosław	POL	5:53	45	149	74.5	-	-	323.5	529.8	
LOVIK, MIECZYSLAW OPES, Oscar	POL POR	5:01 4:56	45 50	116 128	58.0 64.0	-	-	288.0 282.0	471.7 461.9	
ANTONI, MARCO	SUI	0	0	0	0.0	Yes	-	0.0	0.0	
Group 3 ReFlight 0										
ANZER, JOSEF	GER	8:57	40 50	82 106	41.0	-	-	536.0	1000.0	
ANZER, Anne strate, Alin	GER ROU	8:31 8:00	50 45	106 118	53.0 59.0	-	-	508.0 466.0	947.7 869.4	
EJEUNE, REMIS	FRA	8:28	45	180	90.0	-	-	463.0	863.8	
IGADA-FILIBERTO, Claudi ALLET, Romain	o ITA FRA	7:44 7:26	50 50	162 139	81.0 69.5	-	-	433.0 426.5	807.8 795.7	
LOYD, Joshua	GBR	7:27	50	167	83.5	-	-	413.5	771.4	
ROZ, Marie Ange ONTRERAS ARGENTO, Juli	FRA ioESP	6:53 6:31	50 50	146 116	73.0 58.0	-	-	390.0 383.0	727.6 714.5	
OSTŘEL, Mikuláš	CZE	6:44	40	131	65.5	-	-	378.5	706.1	
ENART, Edvin elicaru, Matei	EST ROU	6:20 6:17	50 40	130 142	65.0 71.0	-	-	365.0 346.0	680.9 645.5	
YNIELYTSYI, Oleksandr	UKR	4:59	0	94	47.0	-	-	252.0	470.1	
WEERS, Peter Group 4 ReFlight 0	NED	4:31	0	87	43.5	-	-	227.5	424.4	
-	CED	0.56	40	0.1	40 E			EOE E	1000.0	
EDNARZ, Leonard ALASCUTA, Raul	GER ROU	9:56 9:57	40 50	81 107	40.5 53.5	-	-	595.5 593.5	1000.0 996.6	
ICKENSON, ROBERT	GBR	9:51	50	98	49.0	-	-	592.0	994.1	
CHWINN, GERHARD CHANSARD, Nicolas	GER FRA	9:59 9:57	50 50	129 134	64.5 67.0	-	-	584.5 580.0	981.5 973.9	
IDRAY, Nicolas	ESP	9:56	45	132	66.0	-	-	575.0	965.5	
IASLANKA, ROMAN IOSSING, GERHARD	POL AUT	9:55 9:59	45 0	151 173	75.5 86.5	-	-	564.5 512.5	947.9 860.6	
IARKÓ, László	HUN	8:13	0	156	78.0	-	-	415.0	696.8	
ITANAVARAS, Pantelis IOMMOTTET, Francois	GRE SUI	6:55 5:43	45 50	131 82	65.5 41.0	-	-	394.5 352.0	662.4 591.0	
LOYD, Richard	GBR	6:11	35	151	75.5	-	-	330.5	554.9	
ALEV, PETAR	BUL	5:32	50	132	66.0	-	-	316.0	530.6	
Group 5 ReFlight 0	C7F	0.50		1.00	74.0			F74 ^	1000 0	
UCHAN, Jiří ALGA, Kristóf	CZE HUN	9:58 9:59	50 50	148 164	74.0 82.0	-	-	574.0 567.0	1000.0 987.8	
IŽNER, Primož	SLO	9:57	50	161	80.5	-	-	566.5	986.9	
OLLEIN, RYAN /ÄCKERLIN, Thomas	GER SUI	9:58 9:58	45 50	153 174	76.5 87.0	-	-	566.5 561.0	986.9 977.3	
CHAD, Alain	SUI	9:59	30	169	84.5	-	-	544.5	948.6	
RANCONVILLE, PHILIPPE HICOX, Cengiz	FRA GBR	8:58 8:24	35 45	187 152	93.5 76.0	-	-	479.5 473.0	835.3 824.0	
IGANAS, Ştefan	ROU	8:18	40	160	80.0	-	-	458.0	797.9	
E LUCA, PAOLO UZÁS, Adam	ITA HUN	9:01 8:13	0 5	178 138	89.0 69.0	-	-	452.0 429.0	787.4 747.3	
LOTS, Henry	DEN	7:18	45	116	58.0	-	-	425.0	740.4	
AIVA, Rui	POR	6:02	50	112	56.0	-	-	356.0	620.2	
iroup 6 ReFlight 0										
ORDAN, Matei TANAVARAS, Christos	ROU GRE	9:58 9:58	50 50	130 141	65.0 70.5	-	-	583.0 577.5	1000.0 990.5	
ALLET, Adrien	FRA	9:57	50	148	74.0	-	-	573.0	982.8	
ECHEPAY, GILLES OSTREL, VLASTIMIL	FRA CZE	9:57 9:58	50 45	151 161	75.5 80.5	-	-	571.5 562.5	980.2 964.8	
DAMOV, OLEKSANDR	UKR	9:58	30	161	80.5	-	-	547.5	939.1	
ÉRY, LÁSZLÓ AGLATZIS, Apostolos	HUN GRE	9:55 9:55	45 45	197 201	98.5 103.0	-	-	541.5 537.0	928.8 921.0	
OGNAT, JACQUERS	FRA	8:10	40	134	67.0	-	-	463.0	794.1	
ETRENKO, Oleksandr RABIČ, Aleš	UKR SLO	7:44 9:55	50 50	104 230	52.0 190.0	-	-	462.0 455.0	792.4 780.4	
ASZAP, IMRE	HUN	9:57	50	231	193.0	-	-	454.0	778.7	
ASILE, TEODOR	ROU	6:43	45	149	74.5	-	-	373.5	640.6	
iroup 7 ReFlight 0									1000	
ednarz, Walther YUMSHIN, Vitaliy V	GER BUL	9:56 9:56	50 45	138 152	69.0 76.0	-	-	577.0 565.0	1000.0 979.2	
IOVOTNY, LUDEK	CZE	9:58	45	170	85.0	-	-	558.0	967.0	
RYHORIEV, DMYTRO EĆINAR, Saša	UKR CRO	9:55 9:57	50 45	174 196	87.0 98.0	-	-	558.0 544.0	967.0 942.8	
HANSARD, HERVE	FRA	9:57 9:52	45 50	196 196	98.0 98.0	-	-	544.0 544.0	942.8 942.8	
EIGL, SEBASTIAN SCHACHER, Christoph	GER AUT	9:58 9:58	50 50	206 216	118.0 148.0	-	-	530.0 500.0	918.5	
CHÜTZ, Simon	GER	8:31	50	133	66.5	-	-	494.5	866.5 857.0	
op, Vasile-Petre 'atula, Artem	ROU UKR	8:40 9:57	45 50	173 237	86.5 211.0	-	-	478.5 436.0	829.2 755.6	
RICOP, Mihai Victor	ROU	7:42	45	170	85.0	-	-	422.0	731.3	
OMENEGHINI, Mario	ROU	6:41	50	119	59.5	-	-	391.5	678.5	

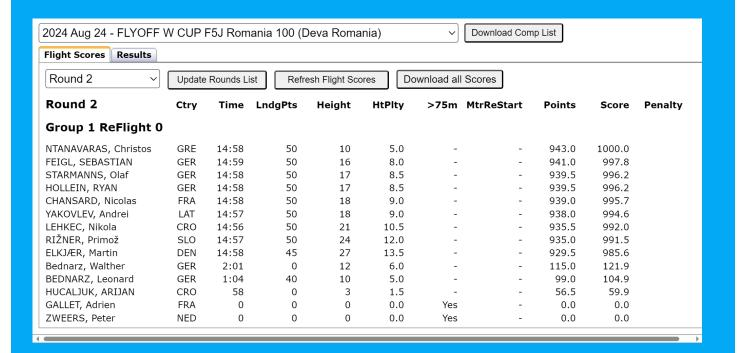
2024 Aug 24 - World CUF	F5J F	Romania	100 (Deva l	Romania)		~][Download Com	p List		
Flight Scores Results										
Round 5	Update	Rounds Li	st Refr	esh Flight Sco	ores Do	wnload all S	cores			
Round 5	Ctry	Time	LndgPts	Height	HtPlty	>75m 1	MtrReStart	Points	Score	Penalty
Group 1 ReFlight 0										
HOLLEIN, RYAN	GER	9:58	50	132	66.0	-	-	582.0	1000.0	
PETRENKO, Oleksandr PEĆINAR, Saša	UKR CRO	9:56 9:57	50 50	129 149	64.5 74.5	-	-	581.5 572.5	999.1 983.6	
SCHWINN, GERHARD	GER	9:59	45	161	80.5	-	-	563.5	968.2	
IORDAN, Matei CANTONI, MARCO	SUI	9:57 9:56	50 50	170 174	85.0 87.0	-	-	562.0 559.0	965.6 960.4	
Pop, Vasile-Petre VALEV, PETAR	ROU BUL	9:57 9:55	45 20	172 140	86.0 70.0	-	-	556.0 545.0	955.3 936.4	
JANZER, JOSEF	GER	9:59	0	124	62.0	-	-	537.0	922.6	
DE LUCA, PAOLO MEDINA HERRERO, Jorge	ITA ESP	9:59 9:58	0	178 179	89.0 89.5	-	-	510.0 508.5	876.2 873.7	
BEBI, TOMMASO GALLET, Guillaume	ITA FRA	7:31 9:55	50 50	79 229	39.5 187.0	-	-	461.5 458.0	792.9 786.9	
GROZ, Marie Ange	FRA	9:57	35	227	181.0	-	-	451.0	774.9	
Group 2 ReFlight 0										
FEIGL, SEBASTIAN SCHAD, Alain	GER SUI	9:58 9:58	50 50	82 155	41.0 77.5	-	-	607.0 570.5	1000.0 939.8	
BALGA, Kristóf	HUN	9:58	45	152	76.0	-	-	567.0	934.1	
Istrate, Alin BOMMOTTET, Francois	ROU	9:54 9:56	45 45	146 163	73.0 81.5	-	-	566.0 559.5	932.4 921.7	
HRYHORIEV, DMYTRO	UKR	9:58	50	188	94.0	-	-	554.0	912.6	
DICKENSON, ROBERT EDAMOV, OLEKSANDR	GBR UKR	9:56 9:58	30 20	154 176	77.0 88.0	-	-	549.0 530.0	904.4 873.1	
NOBILI, SANDRO	ITA	9:57	50	210	130.0	-	-	517.0	851.7	
VIGADA-FILIBERTO, Claudi SLOVIK, MIECZYSLAW	POL	8:42 9:21	45 35	128 194	64.0 97.0	-	-	503.0 499.0	828.6 822.0	
PETRENKO, Serhii CANKAN, Erel	UKR TUR	6:24 5:17	0 45	109 98	54.5 49.0	-	-	329.5 313.0	542.8 515.6	
GALLET, Romain	FRA	0	0	0	0.0	Yes	-	0.0	0.0	
Group 3 ReFlight 0										
HUCALJUK, ARIJAN	CRO	9:59	50	41	20.5	-	-	628.5	1000.0	
NTANAVARAS, Christos MARKÓ, László	GRE HUN	9:58 9:58	50 50	68 98	34.0 49.0	-	-	614.0 599.0	976.9 953.0	
CONTRERAS ARGENTO, Juli		9:54 9:54	50 45	100 113	50.0 56.5	-	-	594.0	945.1 926.8	
FRANCONVILLE, PHILIPPE SCHÜTZ, Simon	FRA GER	9:55	40	115	57.5	-	-	582.5 577.5	918.8	
BALASCUTA, Raul TIGANAS, Ștefan	ROU ROU	9:57 9:54	45 50	133 162	66.5 81.0	-	-	575.5 563.0	915.6 895.7	
BAGLATZIS, Apostolos	GRE	9:57	40	166	83.0	-	-	554.0	881.4	
SGOLASTRA, Alex SCHÜTZ, David	ITA GER	9:58 3:44	30 45	173 84	86.5 42.0	-	-	541.5 227.0	861.5 361.1	
DE LUCA, Filippo	ITA	3:50	0	69	34.5	-	-	195.5	311.0	
Group 4 ReFlight 0	CZE	0	0	0	0.0	Yes	-	0.0	0.0	
LEHKEC, Nikola	CRO	9:58	45	62	31.0	_	_	612.0	1000.0	
ZWEERS, Peter	NED	9:59	50	75	37.5	-	-	611.5	999.1	
JANZER, Anne	GER GER	9:58 9:58	50 50	79 83	39.5 41.5	-	-	608.5 606.5	994.2 991.0	
BUZÁS, Adam	HUN	9:57	50	93	46.5	-	-	600.5	981.2	
DOMENEGHINI, Mario PAIVA, Rui	ROU POR	9:57 9:58	50 45	96 96	48.0 48.0	-	-	599.0 595.0	978.7 972.2	
Vatula, Artem GOGNAT, JACQUERS	UKR FRA	9:58 9:53	40 45	116 127	58.0 63.5	-	-	580.0 574.5	947.7 938.7	
LLOYD, Richard	GBR	9:59	0	113	56.5	-	-	542.5	886.4	
VASILE, TEODOR	POR ROU	8:55 6:56	50 40	106 129	53.0 64.5	-	-	532.0 391.5	869.2 639.7	
Group 5 ReFlight 0										
Bednarz, Walther	GER	9:53	50	29	14.5	-	-	628.5	1000.0	
YAKOVLEV, Andrei KASZAP, IMRE	LAT HUN	9:58 9:57	50 50	70 82	35.0 41.0	-	-	613.0 606.0	975.3 964.2	
RIDRAY, Nicolas	ESP	9:57	50	84	42.0	-	-	605.0	962.6	
RYUMSHIN, Vitaliy V FEIGL, PETER	BUL GER	9:55 9:57	45 50	71 96	35.5 48.0	-	-	604.5 599.0	961.8 953.0	
ASCHACHER, Christoph	AUT	9:58	50	106	53.0	-	-	595.0 594.5	946.6 945.9	
NTANAVARAS, Pantelis LLOYD, Joshua	GRE GBR	9:58 9:56	40 50	87 122	43.5 61.0	-	-	594.5	945.9	
LEJEUNE, REMIS KÉRY, LÁSZLÓ	FRA HUN	9:52 9:58	45 45	114 211	57.0 133.0	-	-	580.0 510.0	922.8 811.4	
JOERGENSEN, Heinrich	DEN	9:51	45	241	223.0	-	-	413.0	657.1	
WÄCKERLIN, Thomas	SUI	0	0	0	0.0	Yes	-	0.0	0.0	
Group 6 ReFlight 0	CEP	0.55			10.5			622.5	1000 0	
BEDNARZ, Leonard KOSTADINCHEV, VLADIMIR	GER BUL	9:56 9:59	50 45	27 45	13.5 22.5	-	-	632.5 621.5	1000.0 982.6	
RIŽNER, Primož SYNIELYTSYI, Oleksandr	SLO UKR	9:58 9:57	50 45	59 50	29.5 25.0	-	-	618.5 617.0	977.8 975.4	
VOSTREL, VLASTIMIL	CZE	9:58	50	62	31.0	-	-	617.0	975.4	
BECHEPAY, GILLES ELKJÆR, Martin	FRA DEN	9:58 9:57	45 50	54 65	27.0 32.5	-	-	616.0 614.5	973.9 971.5	
Gergič, Bojan	SLO	9:59	45	62	31.0	-		613.0	969.1	
SCHÜTZ, Anna PRICOP, Mihai Victor	GER ROU	9:58 9:55	45 50	65 84	32.5 42.0	-	-	610.5 603.0	965.2 953.3	
PENART, Edvin	EST	9:58	45	94	47.0		-	596.0	942.2	
SŁOWIK, Radosław MASLANKA, ROMAN	POL POL	9:57 4:33	50 0	185 58	92.5 29.0	-	-	554.5 244.0	876.6 385.7	
Group 7 ReFlight 0										
CHANSARD, Nicolas	FRA	9:59	50	30	15.0	-	-	634.0	1000.0	
DUCHAN, Jiří GALLET, Adrien	CZE FRA	9:58 9:57	50 50	37 37	18.5 18.5	-	-	629.5 628.5	992.9 991.3	
NOSSING, GERHARD	AUT	9:58	50	63	31.5	-	-	616.5	972.3	
VRABIČ, Aleš BRANDNER, CHRISTIAN	SLO AUT	9:58 9:58	45 40	60 52	30.0 26.0	-	-	613.0 612.0	966.8 965.2	
VOSTŘEL, Mikuláš	CZE	9:58	45	64	32.0	-	-	611.0	963.7	
PHICOX, Cengiz CHANSARD, HERVE	GBR FRA	9:56 9:57	45 45	83 117	41.5 58.5	-	-	599.5 583.5	945.5 920.3	
LEJEUNE, Mathys SLOTS, Henry	FRA DEN	9:50 9:49	40 45	96 118	48.0 59.0	-	-	582.0 575.0	917.9 906.9	
Velicaru, Matei	ROU	9:51	50	149	74.5	-	-	566.5	893.5	
GOUILLON, ALEX RANOV, KONSTANTIN	FRA BUL	9:19 3:36	45 45	82 50	41.0 25.0	-	-	563.0 236.0	888.0 372.2	

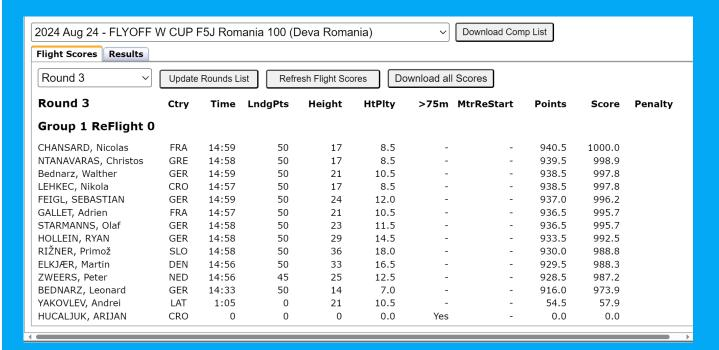
2024 Aug 24 - World CU	P F5 I F	omania 1	100 (Deva l	Romania)		~	Download Com	ıp List		
Flight Scores Results	F F33 N	Ulliallia	100 (Deva I	Normania)			Download Con	IP LIST		
Round 6	Update	Rounds Li	st Refr	esh Flight Sco	res Do	ownload all	Scores			
Round 6	Ctry		LndgPts	Height	HtPlty		MtrReStart	Points	Score	Penalty
Group 1 ReFlight 0	2 t. y		2g. C	giit			tubeurt	. 5(5	50010	
NTANAVARAS, Christos	GRE	9:57	50	23	11.5	-	-	635.5	1000.0	
PAIVA, Rui ELKJÆR, Martin	POR DEN	9:58 9:58	50 50	30 36	15.0 18.0	-	-	633.0 630.0	996.0 991.3	
BALGA, Kristóf	HUN	9:57	50	37	18.5	-	-	628.5	988.9	
YAKOVLEV, Andrei HRYHORIEV, DMYTRO	LAT UKR	9:58 9:57	50 50	40 41	20.0 20.5	-	-	628.0 626.5	988.1 985.8	
SCHÜTZ, David PENART, Edvin	GER EST	9:56 9:57	50 50	45 74	22.5 37.0	-	-	623.5 610.0	981.1 959.8	
LLOYD, Richard	GBR	9:56	45	63	31.5	-	-	609.5	959.0	
RANOV, KONSTANTIN KÉRY, LÁSZLÓ	BUL	9:53 9:53	20 50	41 177	20.5 88.5	-	-	592.5 554.5	932.3 872.5	
Pop, Vasile-Petre SLOTS, Henry	ROU DEN	6:01 2:24	45 10	104 83	52.0 41.5	-	-	354.0 112.5	557.0 177.0	
VALEV, PETAR	BUL	0	0	0	0.0	-	Yes	0.0	0.0	
Group 2 ReFlight 0										
NOSSING, GERHARD SYNIELYTSYI, Oleksandr	AUT UKR	9:58 9:59	50 45	35 29	17.5 14.5	-	-	630.5 629.5	1000.0 998.4	
FEIGL, PETER	GER	9:59	45	46	23.0	-	-	621.0	984.9	
IORDAN, Matei MEDINA HERRERO, Jorge	ROU ESP	9:57 9:58	50 50	54 67	27.0 33.5	-		620.0 614.5	983.3 974.6	
FRANCONVILLE, PHILIPPE VRABIČ, Aleš	FRA SLO	9:56 9:59	45 35	56 44	28.0 22.0	-	-	613.0 612.0	972.2 970.6	
BALASCUTA, Raul	ROU	9:58	45	64	32.0	-	-	611.0	969.0	
LLOYD, Joshua SCHAD, Alain	GBR SUI	9:58 9:58	45 50	73 94	36.5 47.0	-	-	606.5 601.0	961.9 953.2	
PRICOP, Mihai Victor Vatula, Artem	ROU UKR	9:59 9:49	0	48 45	24.0 22.5	-	-	575.0 566.5	911.9 898.4	
SLOVIK, MIECZYSLAW	POL	9:49	50	177	88.5	-	-	560.5	888.9	
Group 3 ReFlight 0										
HUCALJUK, ARIJAN	CRO HUN	9:58	50 50	5 17	2.5	-	-	645.5	1000.0 990.7	
BUZÁS, Adam GALLET, Romain	FRA	9:58 9:55	50 50	17 12	8.5 6.0	-	-	639.5 639.0	989.9	
DUCHAN, Jiří SCHÜTZ, Anna	CZE GER	9:58 9:56	50 50	23 37	11.5 18.5	-	-	636.5 627.5	986.0 972.1	
BEDNARZ, Leonard	GER	9:55	45	26	13.0	-	-	627.0	971.3	
Istrate, Alin RYUMSHIN, Vitaliy V	ROU BUL	9:57 9:56	45 45	38 37	19.0 18.5	-	-	623.0 622.5	965.1 964.3	
KASZAP, IMRE BAGLATZIS, Apostolos	HUN GRE	9:56 9:56	45 40	38 50	19.0 25.0	-	-	622.0 611.0	963.5 946.5	
GALLET, Guillaume	FRA	9:55	45	77	38.5	-		601.5	931.8	
DOMENEGHINI, Mario CHANSARD, HERVE	ROU FRA	9:58 9:54	40 50	89 111	44.5 55.5	-	-	593.5 588.5	919.4 911.6	
BOMMOTTET, Francois	SUI	3:03	0	56	28.0	-	-	155.0	240.1	
Group 4 ReFlight 0										
Bednarz, Walther FEIGL, SEBASTIAN	GER GER	9:54 9:58	50 50	20 33	10.0 16.5	-	-	634.0 631.5	1000.0 996.0	
STARMANNS, Olaf	GER ITA	9:58 9:58	45 50	26 36	13.0 18.0	-	-	630.0 630.0	993.6 993.6	
SGOLASTRA, Alex PETRENKO, Serhii	UKR	9:56	50	39	19.5	-		626.5	988.1	
BECHEPAY, GILLES PHICOX, Cengiz	FRA GBR	9:55 9:52	45 50	41 61	20.5 30.5	-	-	619.5 611.5	977.1 964.5	
GROZ, Marie Ange MASLANKA, ROMAN	FRA POL	9:50 9:52	40 50	62 89	31.0 44.5	-	-	599.0 597.5	944.7 942.4	
JOERGENSEN, Heinrich	DEN	9:57	40	151	75.5	-	-	561.5	885.6	
VASILE, TEODOR MARKÓ, László	ROU HUN	9:54 0	35 0	150 0	75.0 0.0	Yes	-	554.0 0.0	873.8 0.0	
JANZER, JOSEF	GER	0	0	0	0.0	Yes	-	0.0	0.0	
Group 5 ReFlight 0										
DE LUCA, Filippo NOVOTNY, LUDEK	ITA CZE	9:59 9:58	50 50	25 23	12.5 11.5	-	-	636.5 636.5	1000.0 1000.0	
RIŽNER, Primož	SLO	9:58	50	30	15.0	-	-	633.0	994.5	
RIDRAY, Nicolas PEĆINAR, Saša		9:56 9:58	50 45	30 28	15.0 14.0	-	-	631.0 629.0		
ZWEERS, Peter LEJEUNE, REMIS	NED FRA	9:58 9:56	40 45	34 78	17.0 39.0	-	-	621.0 602.0	975.6 945.7	
Velicaru, Matei	ROU	9:57	50 0	111	55.5	-	-	591.5 591.5	929.3 929.3	
BEBI, TOMMASO EDAMOV, OLEKSANDR	UKR	9:59 2:04	35	15 67	7.5 33.5	-	-	125.5	197.1	
CANKAN, Erel	TUR	2:03	0	55	27.5	-	-	95.5	150.0	
Group 6 ReFlight 0	CPA	0.50	En	21	15 5			622 5	1000.0	
LEHKEC, Nikola BRANDNER, CHRISTIAN	CRO AUT	9:58 9:57	50 50	31 32	15.5 16.0	-	-	632.5 631.0	1000.0 997.6	
JANZER, Anne PETRENKO, Oleksandr		9:58 9:58	40 45	21 35	10.5 17.5	-	-	627.5 625.5	992.0 988.9	
DICKENSON, ROBERT	GBR	9:53	50	38	19.0	-	-	624.0	986.5	
	ITA	9:54 9:55	50 45	42 37	21.0 18.5	-	-	623.0 621.5	984.9 982.6	
WÄCKERLIN, Thomas ASCHACHER, Christoph	SUI AUT	9:59 9:58	45 50	46 60	23.0 30.0	-	-	621.0 618.0	981.8 977.0	
SCHWINN, GERHARD	GER	9:56	50	72	36.0	-	-	610.0	964.4	
TIGANAS, Ştefan SŁOWIK, Radosław	ROU POL	9:56 9:56	30 50	44 126	22.0 63.0	-	-	604.0 583.0	954.9 921.7	
KOSTADINCHEV, VLADIMI NOBILI, SANDRO		0	0	0	0.0	Yes	-	0.0	0.0	
Group 7 ReFlight 0			Ü	v	3.0			5.0	5.0	
GALLET, Adrien	FRA	9:57	50	29	14.5	-	-	632.5	1000.0	
HOLLEIN, RYAN VOSTREL, VLASTIMIL	GER CZE	9:59 9:53	50 50	38 28	19.0 14.0	-	-	630.0 629.0	996.0 994.4	
CONTRERAS ARGENTO, Ju	llioESP	9:58	40	37	18.5	-	-	619.5	979.4	
LOPES, Oscar LEJEUNE, Mathys		9:56 9:52	50 40	78 55	39.0 27.5	-	-	607.0 604.5	959.6 955.7	
SCHÜTZ, Simon GOUILLON, ALEX		9:54 9:50	40 45	67 71	33.5 35.5		-	600.5 599.5	949.4 947.8	
VOSTŘEL, Mikuláš	CZE	9:52	50	90	45.0	-	-	597.0	943.8	
CANTONI, MARCO NTANAVARAS, Pantelis	SUI GRE	9:56 9:57	45 30	88 61	44.0 30.5	-	-	597.0 596.5	943.8 943.0	
GOGNAT, JACQUERS	FRA SLO	9:11 1:30	45 35	79 47	39.5 23.5	-	-	556.5 101.5	879.8 160.4	
Gergič, Bojan CHANSARD, Nicolas	FRA	1:30	0	0	0.0	-	Yes	0.0	0.0	

Fly-Off









Screenshots of the weather report from the nearest weather station

(Just for a rough idea of what the weather was like)

